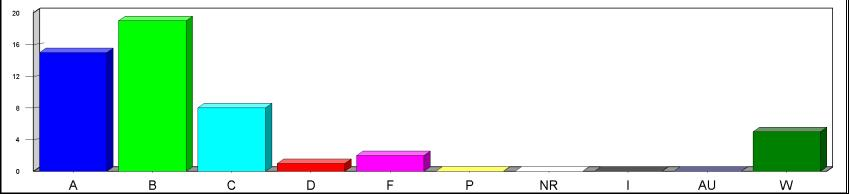


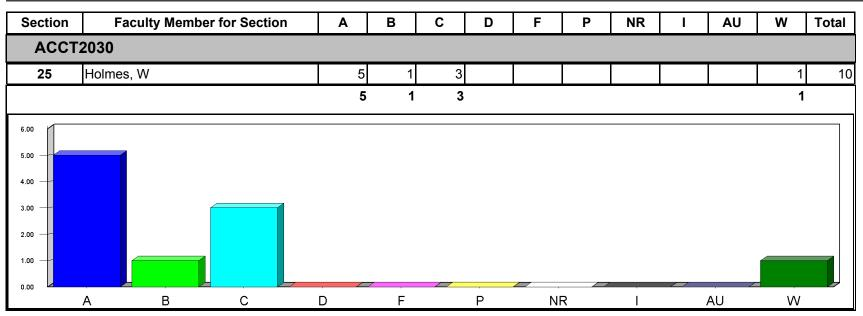
Date: 5/23/2019 Time: 03:22PM

1	
1	
	2
	1:
4	10
5	
<u>-</u>	5





Date: 5/23/2019 Time: 03:22PM





В

### Louisiana State University at Eunice

Date: 5/23/2019 Time: 03:22PM

## Grade Distribution by Course Semester: SP Year: 2019

Ρ

NR

ΑU

W

Section	Faculty Member for Section	Α	В	С	D	F	P	NR	l I	AU	w	Total
ACCT	2101											
01	Holmes, W	10	4	1	1							10
25	Holmes, W	5	13	2	2							2
		15	17	3	3							
18 16 14 12 10 8												

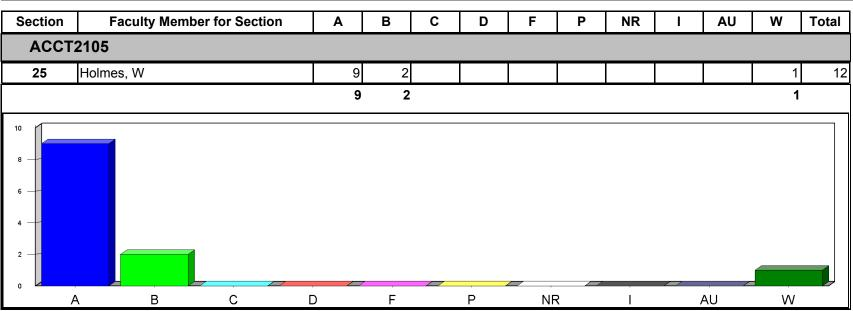
F

D

С



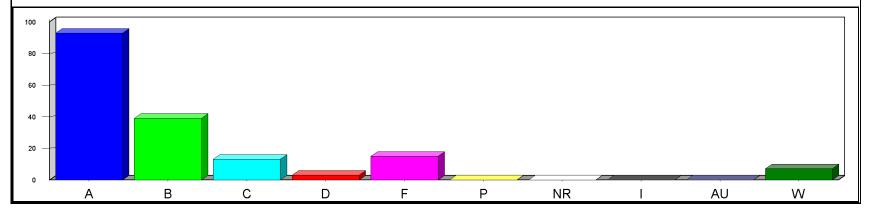
Date: 5/23/2019 Time: 03:22PM





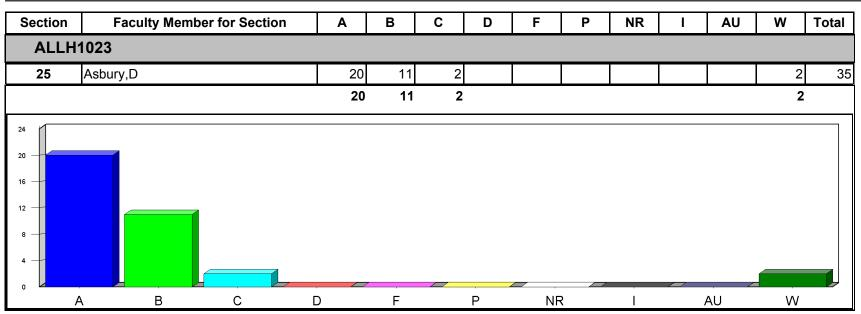
Date: 5/23/2019 Time: 03:22PM

Section	Faculty Member for Section	Α	В	С	D	F	Р	NR	I	AU	W	Total
ALLH	1013											
01	Leeson, R	10	5	3		2					1	21
25	Warner,K	23	4	1		2						30
26	Qualey, T	12	9	3	2	3					1	30
27	Sonnier,A	19	6	2		2					1	30
28	Myers, W	17	4	2	1	3					3	30
29	Warner,K	12	11	2		3					1	29
		93	39	13	3	15					7	



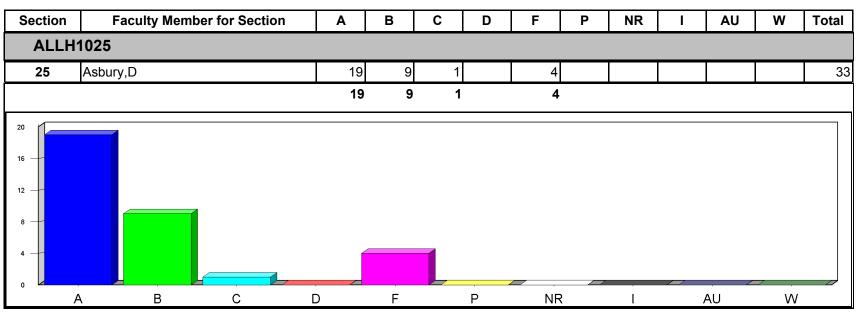


Date: 5/23/2019 Time: 03:22PM



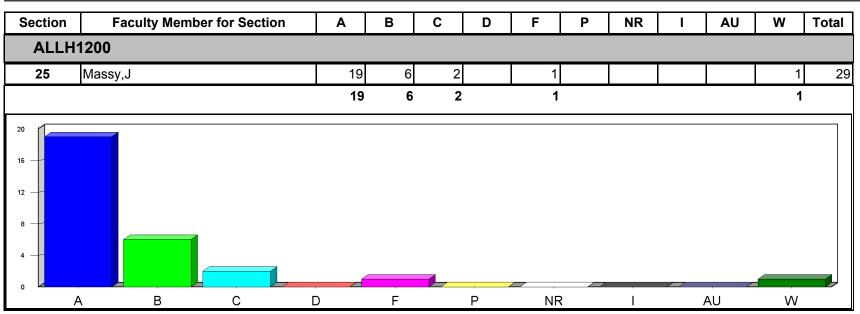


Date: 5/23/2019 Time: 03:22PM



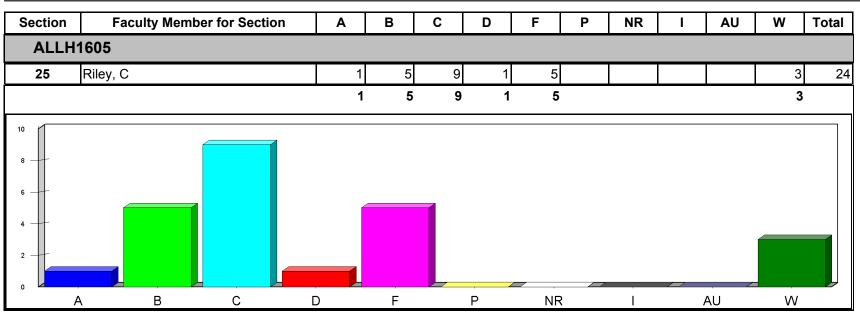


Date: 5/23/2019 Time: 03:22PM





Date: 5/23/2019 Time: 03:22PM



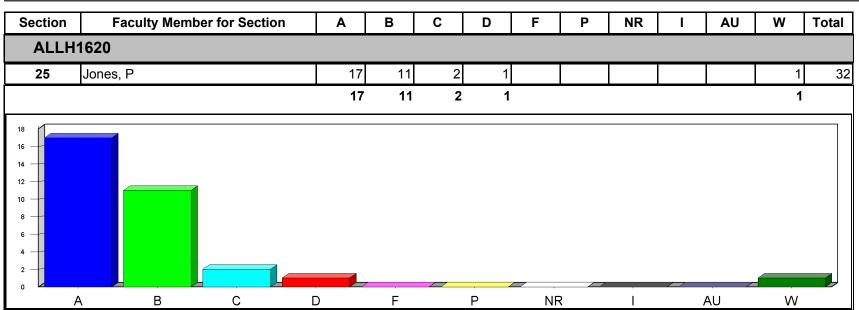


Date: 5/23/2019 Time: 03:22PM

Section	Faculty Mem	ber for Section	Α	В	С	D	F	Р	NR	I	AU	W	Total
ALLH	1615												
25	Riley, C		2	10	3		3					2	20
			2	10	3		3					2	!
12 10 8 6 4											. 2		
	<b>А</b> В	С	D	F		Р	NR		1		AU	W	



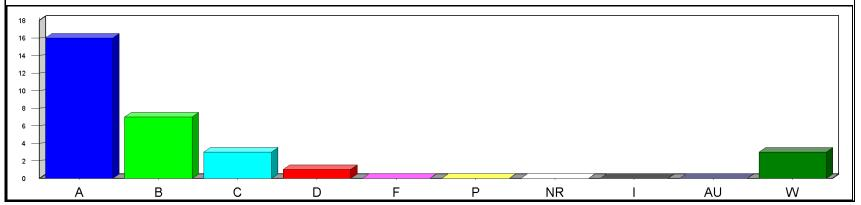
Date: 5/23/2019 Time: 03:22PM





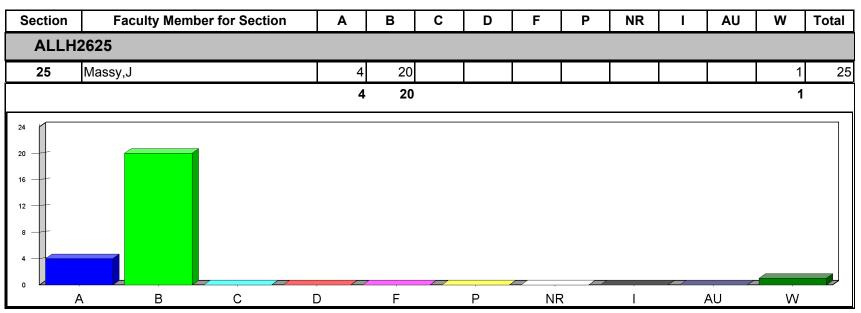
Date: 5/23/2019 Time: 03:22PM

Section	Faculty Member for Section	Α	В	С	D	F	Р	NR	I	AU	W	Total
ALLH	1800											
25	Qualey, T	11	3		1						2	17
26	Asbury,D	5	4	3							1	13
		16	7	3	1						3	



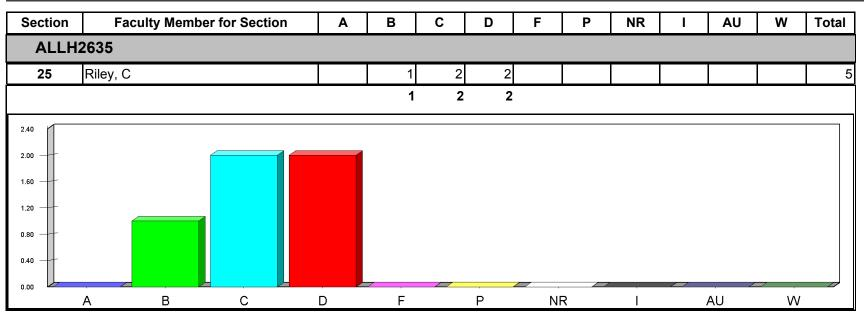


Date: 5/23/2019 Time: 03:22PM



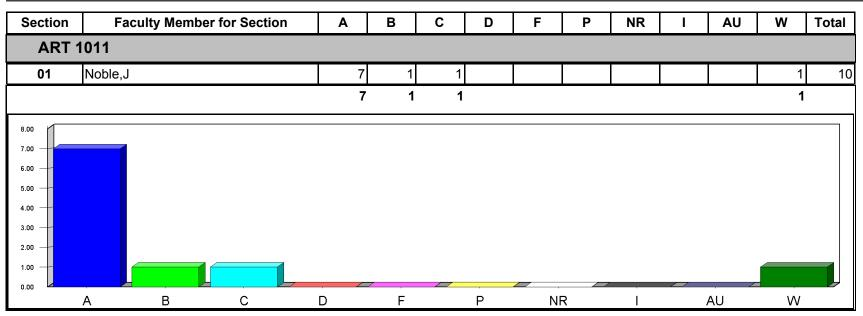


Date: 5/23/2019 Time: 03:22PM





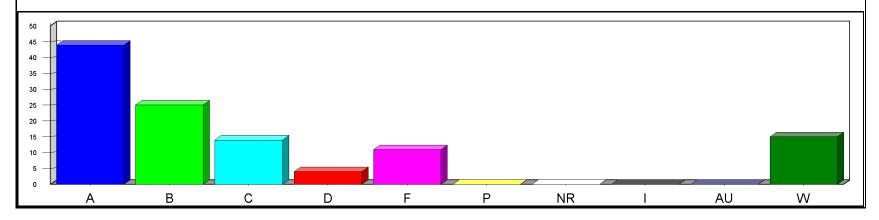
Date: 5/23/2019 Time: 03:22PM





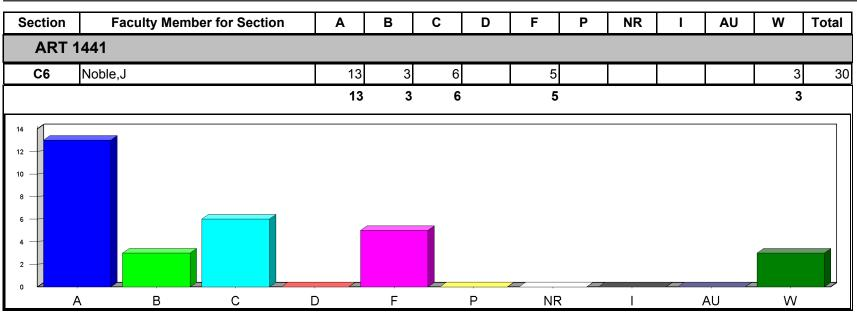
Date: 5/23/2019 Time: 03:22PM

Section	Faculty Member for Section	Α	В	С	D	F	Р	NR	I	AU	W	Total
ART	1440											
01	Noble,J	2	8	8	1	5					10	34
25	Simmons, J	7	3	1	1	3					3	18
26	Simmons, J	12	5	2	1	2					2	24
C1	Noble,J	18	6	2	1	1						28
D2	Reed, M	5	3	1								9
		44	25	14	4	11					15	



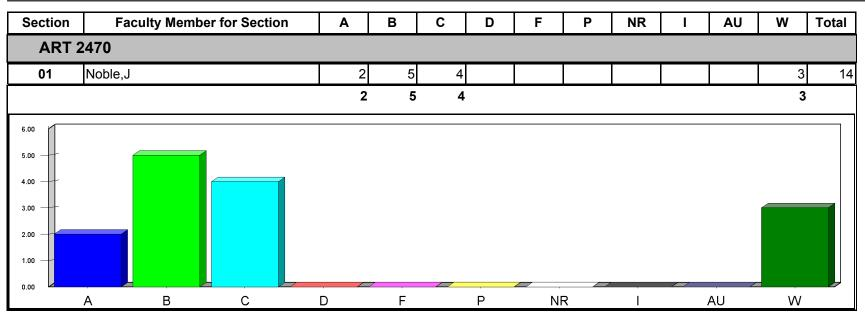


Date: 5/23/2019 Time: 03:22PM



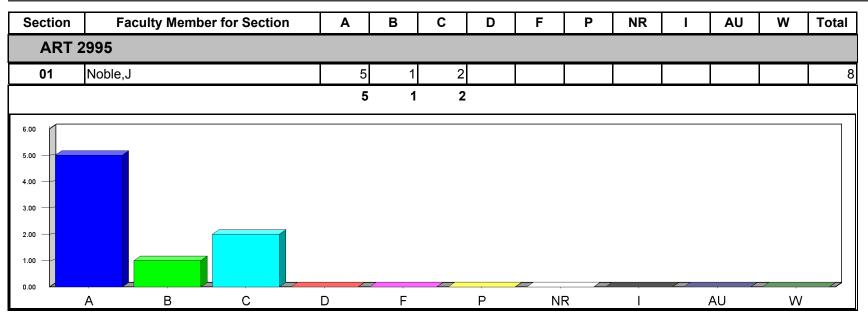


Date: 5/23/2019 Time: 03:22PM



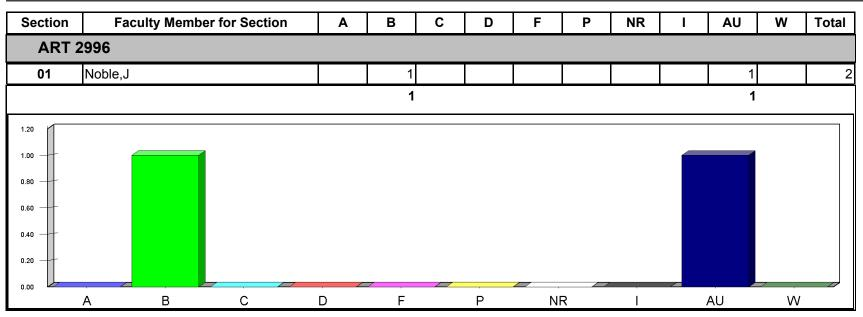


Date: 5/23/2019 Time: 03:22PM



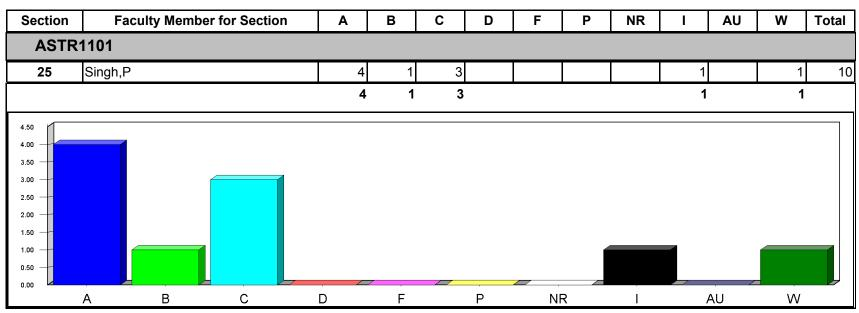


Date: 5/23/2019 Time: 03:22PM



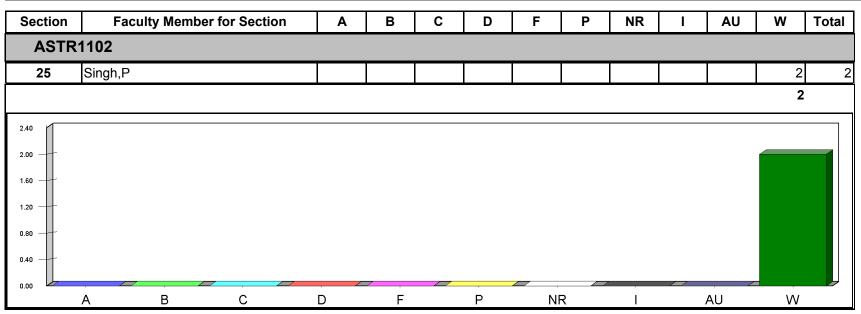


Date: 5/23/2019 Time: 03:22PM





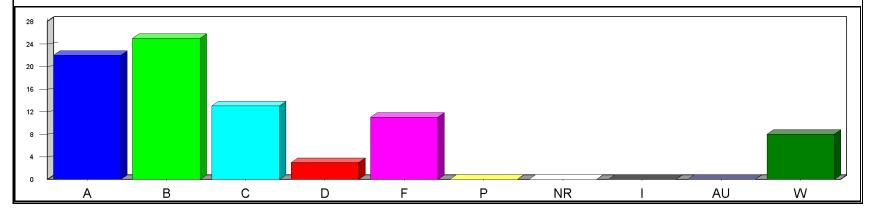
Date: 5/23/2019 Time: 03:22PM





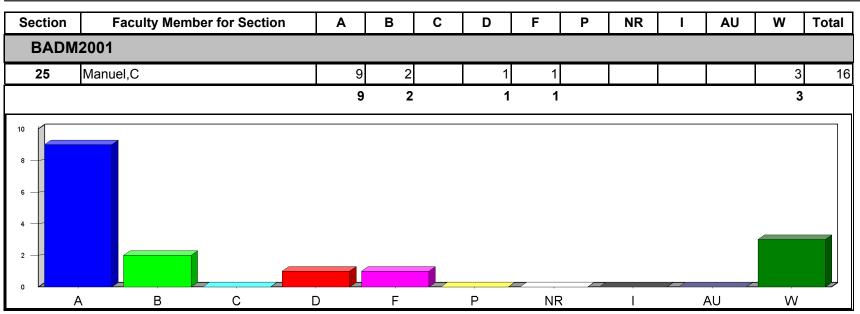
Date: 5/23/2019 Time: 03:22PM

Section	Faculty Member for Section	Α	В	С	D	F	Р	NR	I	AU	W	Total
BADN	11001											
02	McDonald,D	2	3	3		3						1′
03	May,N	11	4	4	1	4					6	30
25	Thibodeaux	6	12	5		4					1	28
26	Thibodeaux	3	6	1	2						1	13
		22	25	13	3	11					8	



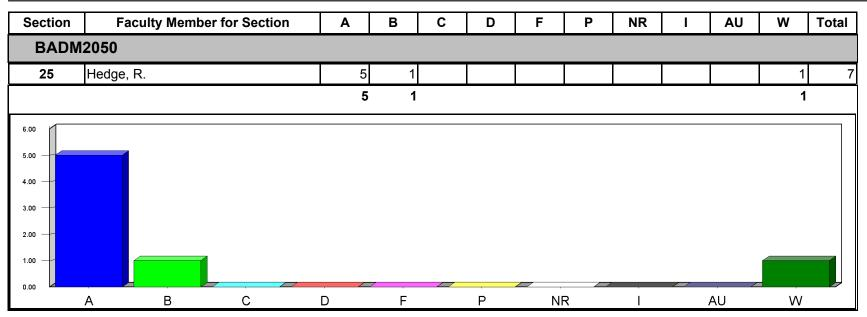


Date: 5/23/2019 Time: 03:22PM



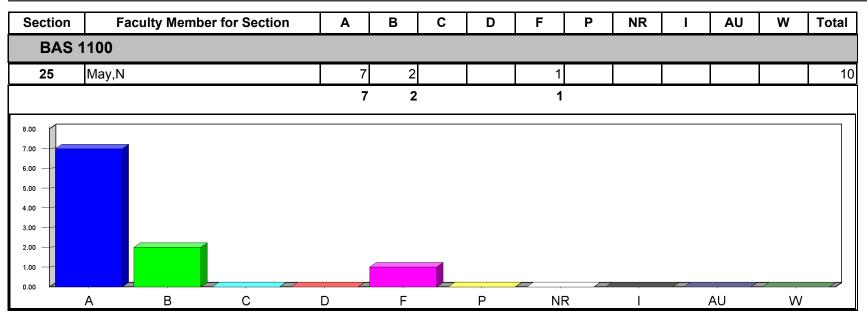


Date: 5/23/2019 Time: 03:22PM



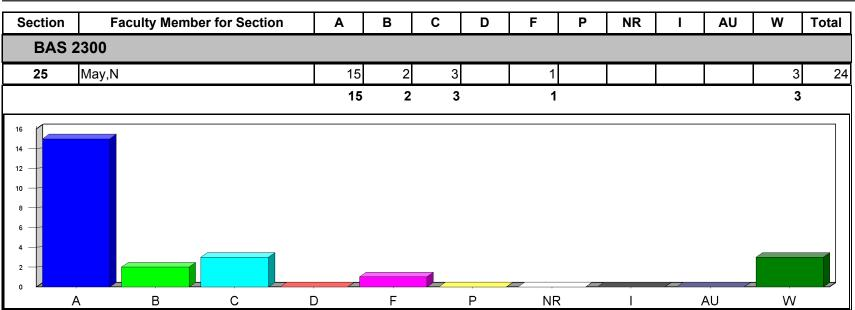


Date: 5/23/2019 Time: 03:22PM





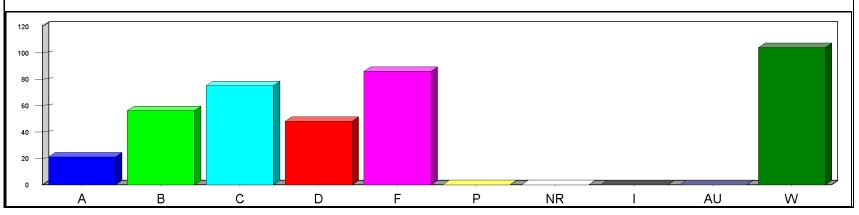
Date: 5/23/2019 Time: 03:22PM





Date: 5/23/2019 Time: 03:22PM

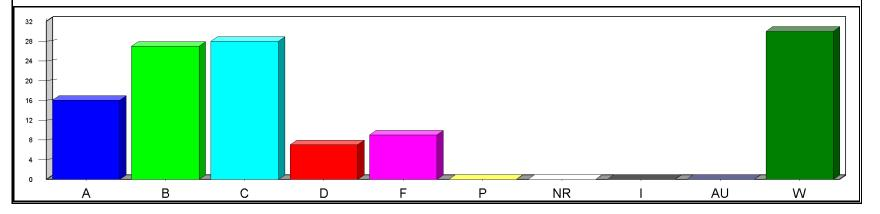
Section	Faculty Member for Section	Α	В	С	D	F	Р	NR	I	AU	W	Total
BIOL	1001											
01	Cordes,J	4	15	10	6	5					12	52
02	Jariel,D	4	8	9	3	4					18	46
03	Cordes,J	7	18	21	13	30					20	109
04	Jariel,D	5	8	11	2	4					22	52
05	Williams,A	1	2	11	4	5					9	32
25	FontenotJe		1	4	7	10					6	28
26	FontenotJe		1	2	7	7					10	27
27	Bourque, K		2	4	3	12					6	27
C1	FontenotJe		1	3	3	9					1	17
		21	56	75	48	86			-		104	





Date: 5/23/2019 Time: 03:22PM

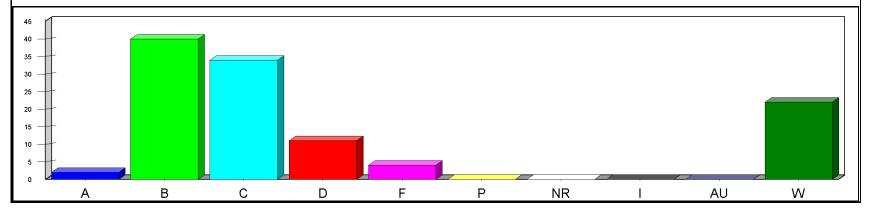
Section	Faculty Member for Section	Α	В	С	D	F	Р	NR	I	AU	W	Total
BIOL <sup>,</sup>	1002											
01	Jariel,D	6	7	14	5	5					19	56
25	Jariel,D	7	8	6	1	2					6	30
C6	Jariel,D	1	11	8	1	2					5	28
D1	Fontenot,L	2	1									3
		16	27	28	7	9					30	





Date: 5/23/2019 Time: 03:22PM

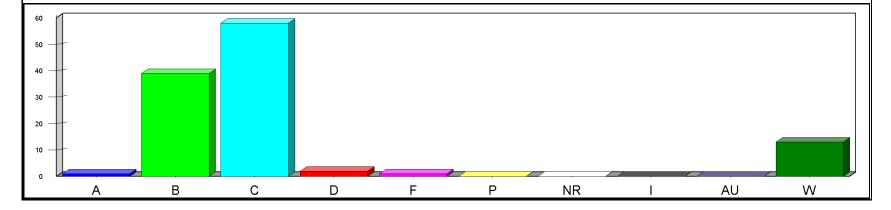
Section	Faculty Member for Section	Α	В	С	D	F	Р	NR	I	AU	W	Total
BIOL <sup>,</sup>	1011											
01	Al-Dujaili	2	28	12	3						10	55
02	Al-Dujaili		12	22	8		4				12	58
		2	40	34	11		4				22	





Date: 5/23/2019 Time: 03:22PM

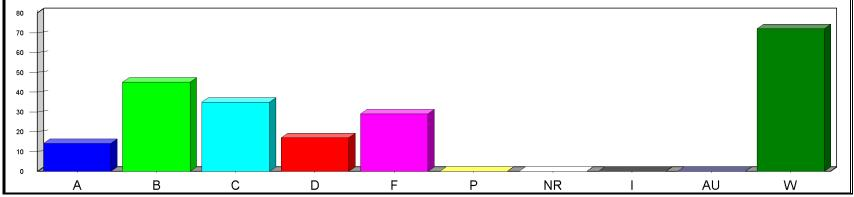
Section	Faculty Member for Section	Α	В	С	D	F	Р	NR	I	AU	W	Total
BIOL	1012											
91	Al-Dujaili	1	8	13							1	23
92	Al-Dujaili		11	12							2	25
93	Al-Dujaili		8	11	1	1					4	25
94	Al-Dujaili		4	15							5	24
95	Al-Dujaili		8	7	1						1	17
		1	39	58	2	1	-	-	-	-	13	





Date: 5/23/2019 Time: 03:22PM

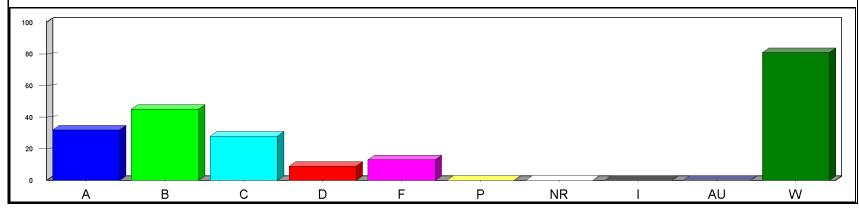
Section	Faculty Member for Section	Α	В	С	D	F	P	NR	ı	AU	W	Total
BIOL	1160											
01	Williams,A	3	15	18	6	15					39	96
02	Williams,A	10	26	14	9	14					32	10
50	Beshera, K	1	4	3	2						1	1
		14	45	35	17	29					72	





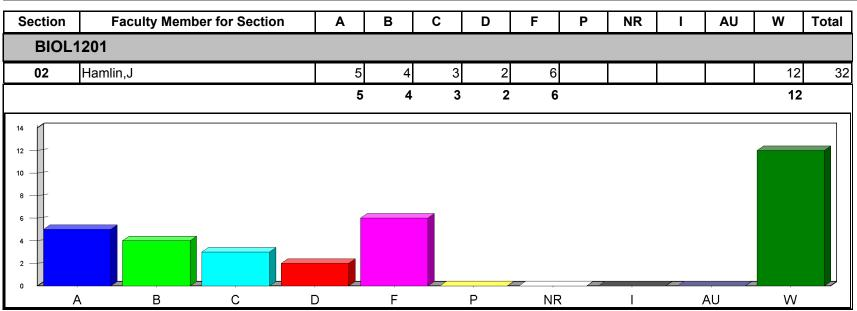
Date: 5/23/2019 Time: 03:22PM

Section	Faculty Member for Section	Α	В	С	D	F	Р	NR	I	AU	W	Total
BIOL <sup>2</sup>	1161											
90	Williams,A		10	5	2	3					11	31
91	Williams,A	8	7	3	1						13	32
92	Williams,A	6	10	4	1	1					9	31
93	Williams,A	3	6	5	3	3					12	32
94	Cordes,J	5	6	4	1	3					13	32
95	Cordes,J	3	3	4	1	2					15	28
96	Cordes,J	7	3	3		1					8	22
		32	45	28	9	13					81	





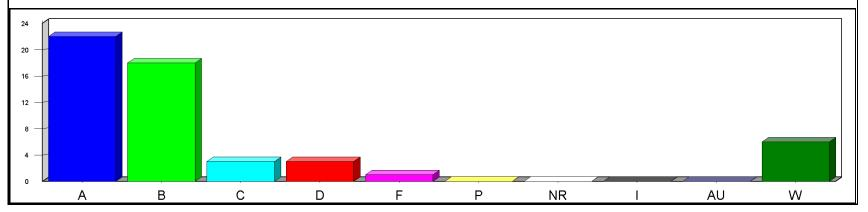
Date: 5/23/2019 Time: 03:22PM





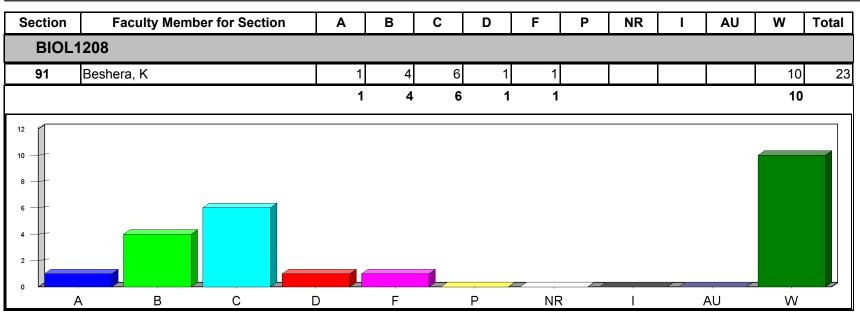
Date: 5/23/2019 Time: 03:22PM

Section	Faculty Member for Section	Α	В	С	D	F	Р	NR	I	AU	W	Total
BIOL1202												
01	Cordes,J	21	14	3	3	1					6	48
D3	Bergeron,P	1	4									5
		22	18	3	3	1					6	





Date: 5/23/2019 Time: 03:22PM





Date: 5/23/2019 Time: 03:22PM

# Grade Distribution by Course Semester: SP Year: 2019

Ρ

NR

ΑU

W

Section	Faculty Member for Section	Α	В	С	D	F	Р	NR	I	AU	W	Total
BIOL	1209											
91	Jariel,D	3	5	2							5	15
93	Cordes,J	12	7	1	1						4	2
D3	Bergeron,P	1	4									į
		16	16	3	1						9	
18 16 14 12 10 8 6												

F

С

В

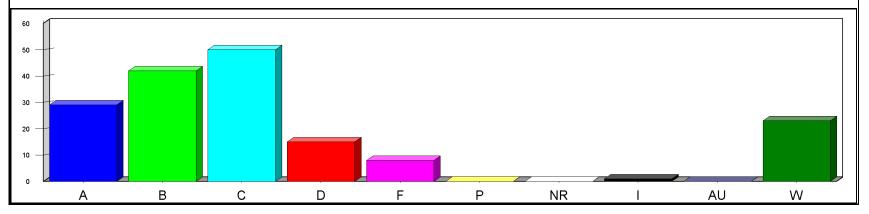
Α

D



Date: 5/23/2019 Time: 03:22PM

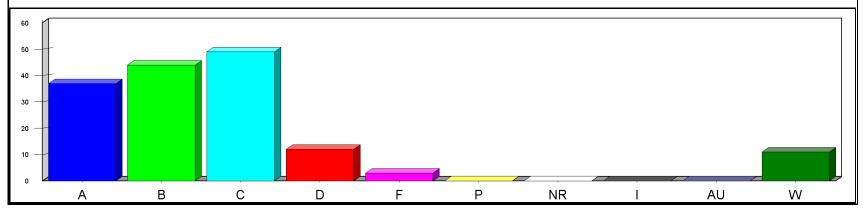
Section	Faculty Member for Section	Α	В	С	D	F	Р	NR	I	AU	W	Total
BIOL2	2160											
01	RobichauxS	23	32	36	10	3			1		15	120
02	Hamlin,J	6	10	14	5	5					8	48
		29	42	50	15	8			1		23	





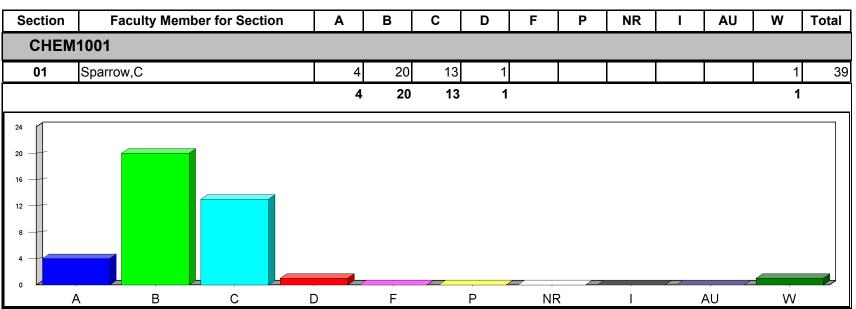
Date: 5/23/2019 Time: 03:22PM

Section	Faculty Member for Section	Α	В	С	D	F	Р	NR	I	AU	W	Total
BIOL	2161											
91	Vidrine,M	25	6								1	32
92	Beshera, K	6	13	8	1						4	32
93	Beshera, K	1	10	14	4	1					1	31
94	Beshera, K	3	5	14	5	1						28
95	Beshera, K	2	6	5	2	1					4	20
96	Beshera, K		4	8							1	13
		37	44	49	12	3					11	



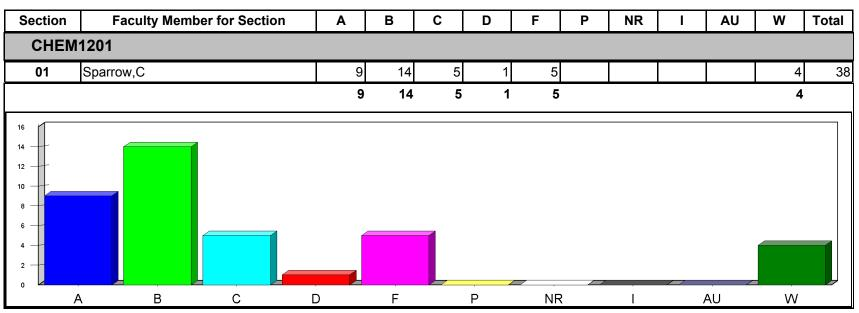


Date: 5/23/2019 Time: 03:22PM



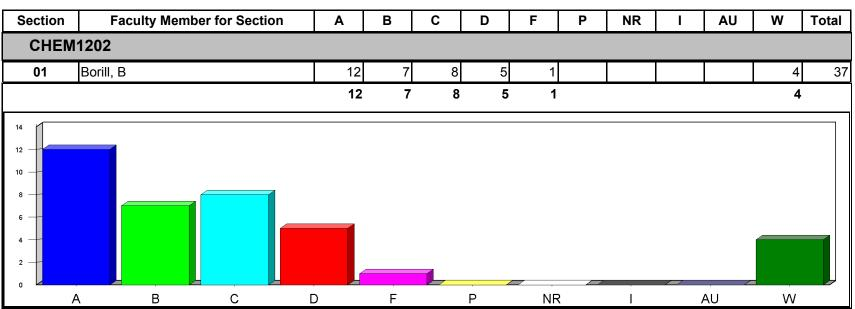


Date: 5/23/2019 Time: 03:22PM





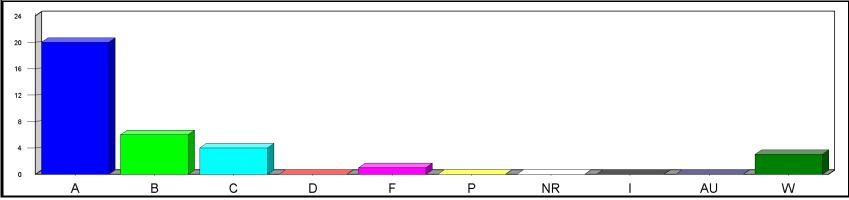
Date: 5/23/2019 Time: 03:22PM





Date: 5/23/2019 Time: 03:22PM

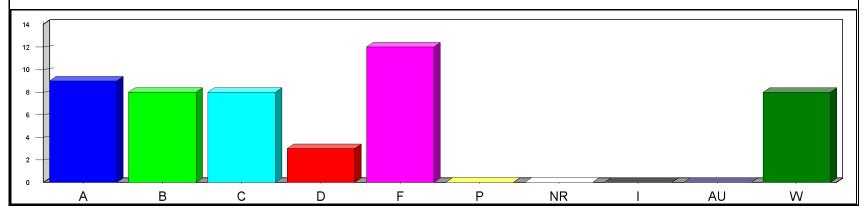
Section	Faculty Member for Section	Α	В	С	D	F	Р	NR	I	AU	W	Total
CHEM	1212											
91	Sparrow,C	1	1	1		1					2	6
92	Borill, B	7	2	3							1	13
93	Borill, B	12	3									15
		20	6	4		1					3	
24												





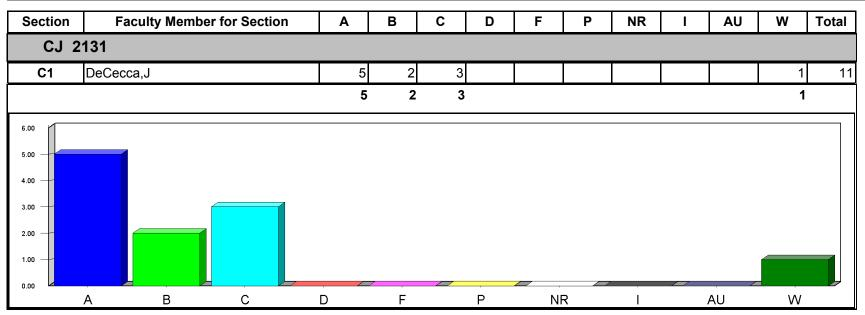
Date: 5/23/2019 Time: 03:22PM

Section	Faculty Member for Section	Α	В	С	D	F	Р	NR	I	AU	W	Total
CJ 1	107											
01	Ardoin,B	4	5	3	1	5					4	22
25	Ardoin,B	5	3	5	2	7					4	26
		9	8	8	3	12					8	



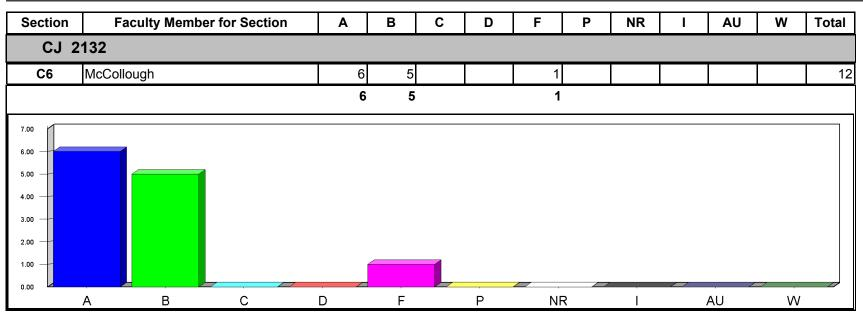


Date: 5/23/2019 Time: 03:22PM



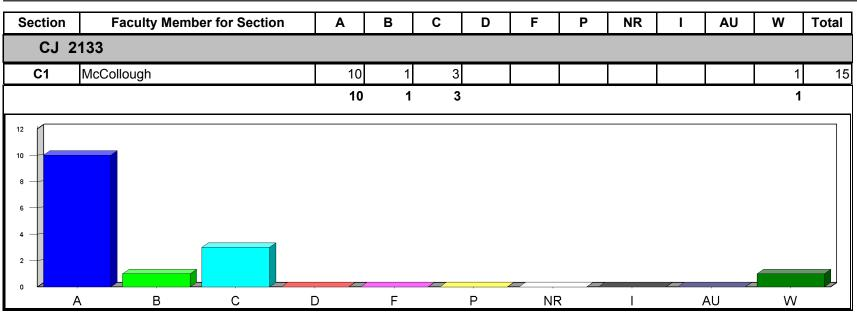


Date: 5/23/2019 Time: 03:22PM



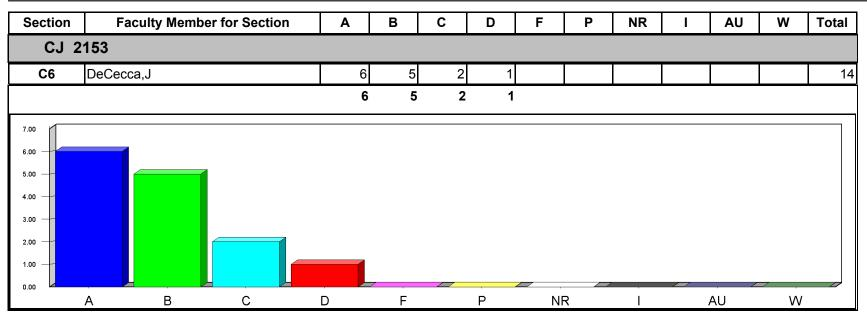


Date: 5/23/2019 Time: 03:22PM



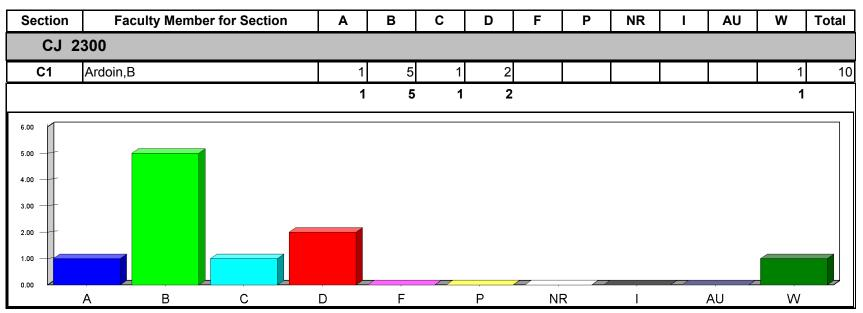


Date: 5/23/2019 Time: 03:22PM





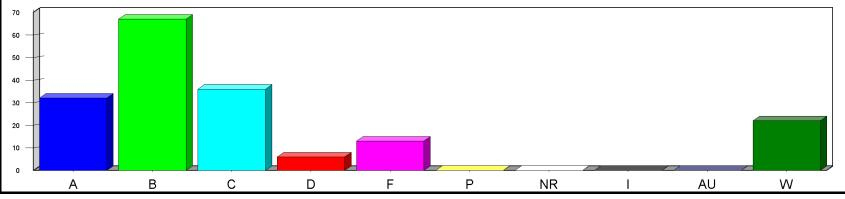
Date: 5/23/2019 Time: 03:22PM





Date: 5/23/2019 Time: 03:22PM

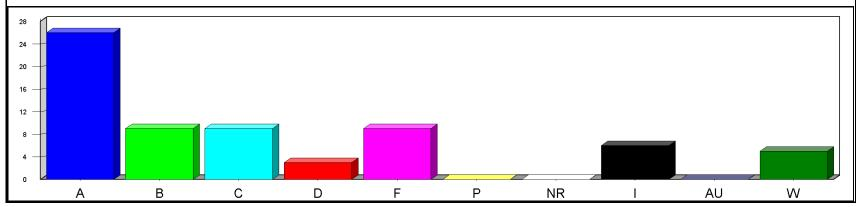
Section	Faculty Member for Section	Α	В	С	D	F	Р	NR	I	AU	W	Total
CMST	1061											
02	Rockenschu	5	7	5		5					2	24
03	Walker, B	8	8	4	2	1					5	28
04	Rockenschu	1	15	5	2	1					3	27
05	Rockenschu	5	11	4	1						4	2
06	Walker, B	1	9	10		1					1	22
07	Walker, B	4	8	6		1					7	26
80	Walker, B	8	9	2	1	4						24
		32	67	36	6	13			•		22	





Date: 5/23/2019 Time: 03:22PM

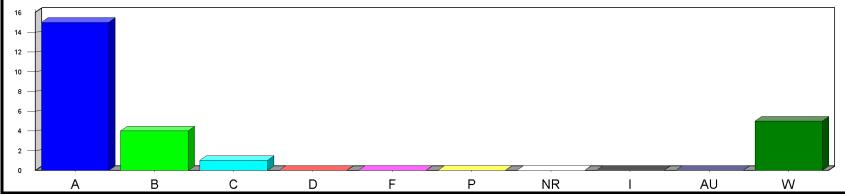
Section	Faculty Member for Section	Α	В	С	D	F	Р	NR	I	AU	W	Total
CMST	2010											
25	Stevens,B	15	6	4	1		2		3		2	33
26	Stevens,B	11	3	5	2	-	7		3		3	34
		26	9	9	3	3	9		6		5	;





Date: 5/23/2019 Time: 03:22PM

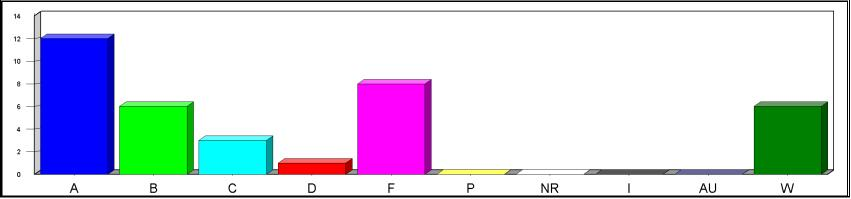
Section	Faculty Member for Section	Α	В	С	D	F	Р	NR	I	AU	W	Total
CMST	2060											
01	Rockenschu	8	3	1							1	13
03	Rockenschu	7	1								4	12
		15	4	1							5	





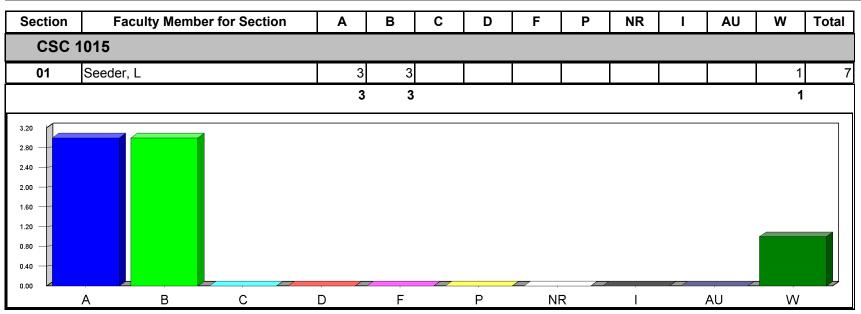
Date: 5/23/2019 Time: 03:22PM

Section	Faculty Member for Section	Α	В	С	D	F	Р	NR	I	AU	W	Total
CPS '	1001											
25	Andrus,R	5	1	1	1	2					4	14
<b>A</b> 1	Lachney, V	5	4	2		6					2	19
D1	Cart, L	2	1									3
		12	6	3	1	8					6	



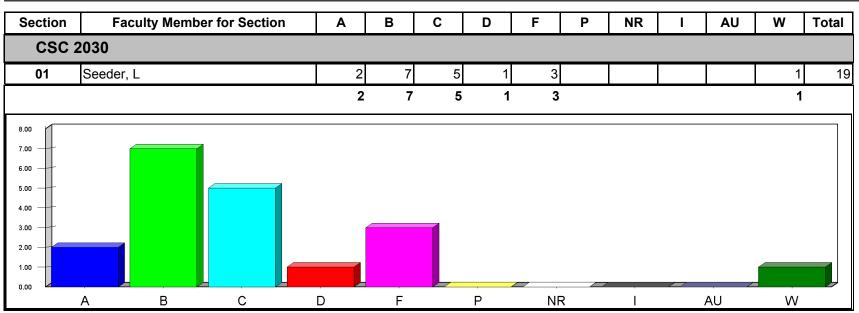


Date: 5/23/2019 Time: 03:22PM



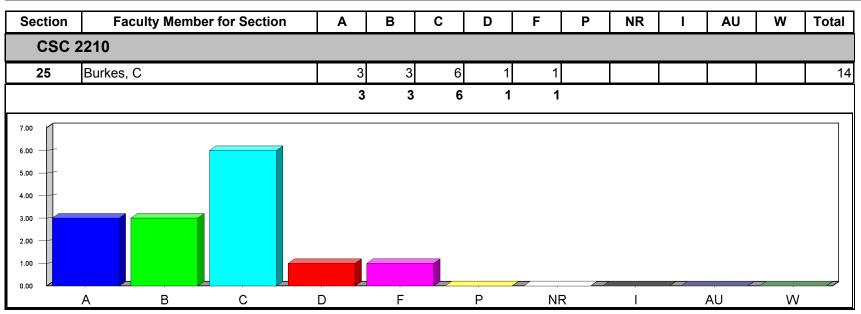


Date: 5/23/2019 Time: 03:22PM



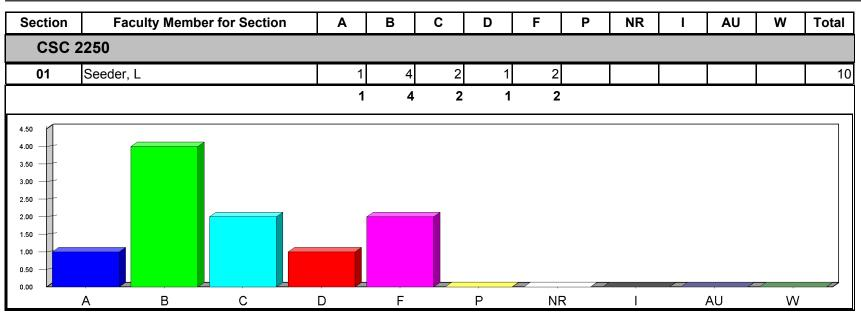


Date: 5/23/2019 Time: 03:22PM



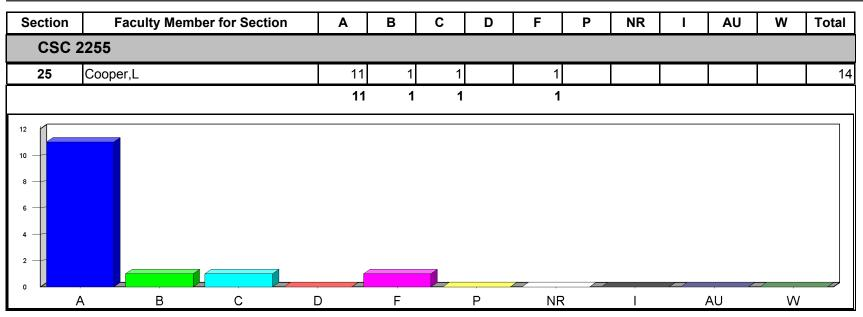


Date: 5/23/2019 Time: 03:22PM



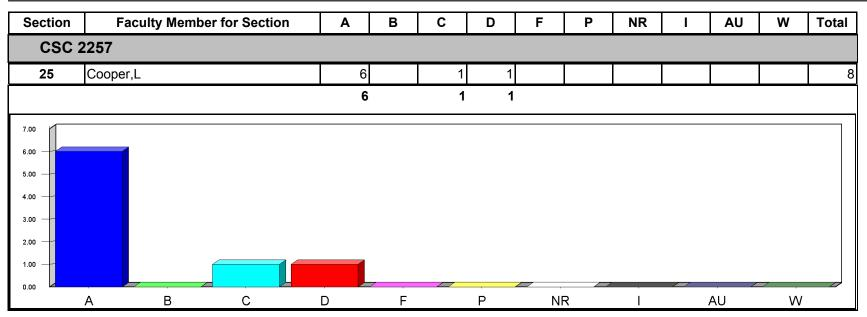


Date: 5/23/2019 Time: 03:22PM



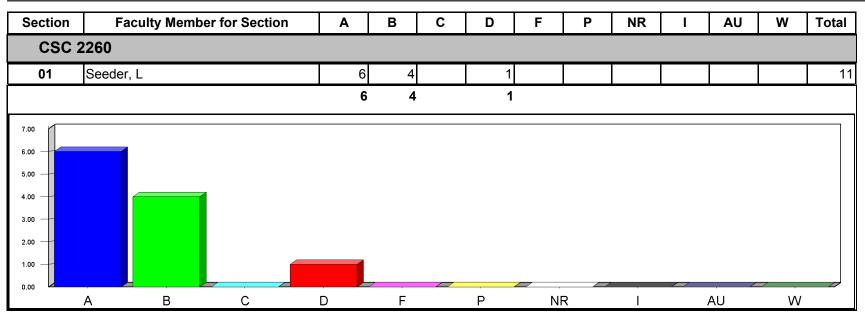


Date: 5/23/2019 Time: 03:22PM



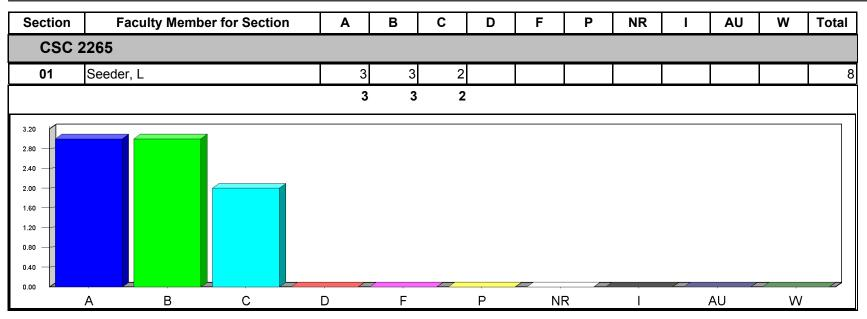


Date: 5/23/2019 Time: 03:22PM



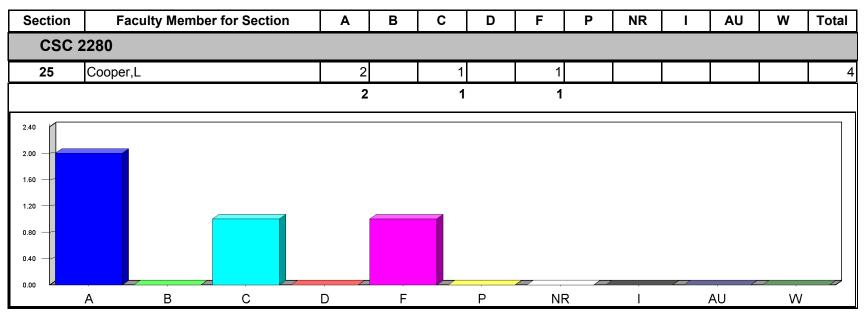


Date: 5/23/2019 Time: 03:22PM



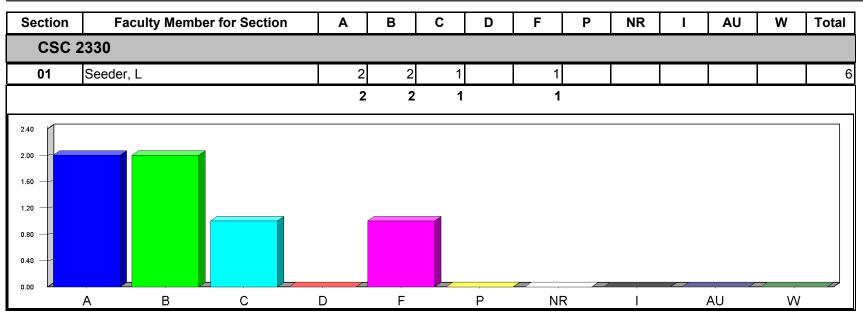


Date: 5/23/2019 Time: 03:22PM



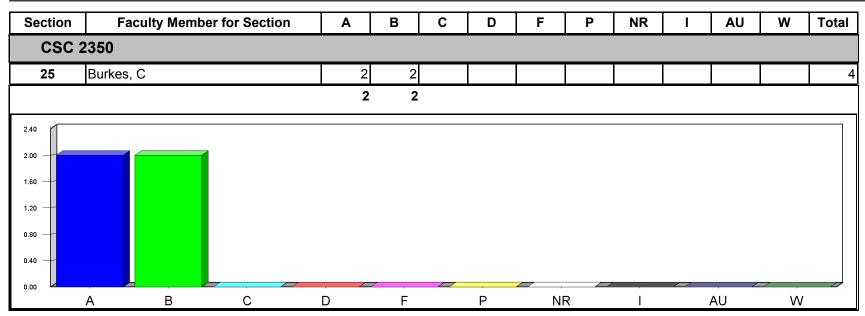


Date: 5/23/2019 Time: 03:22PM



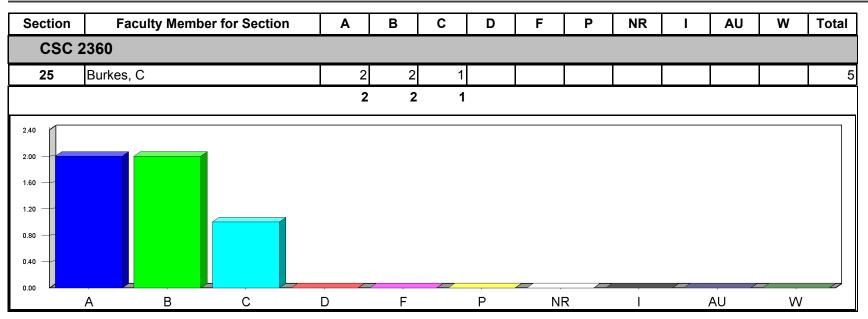


Date: 5/23/2019 Time: 03:22PM





Date: 5/23/2019 Time: 03:22PM





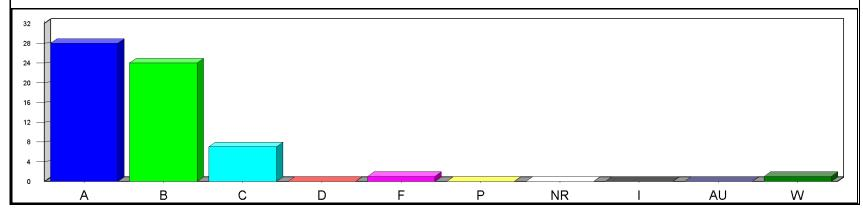
Date: 5/23/2019 Time: 03:22PM

Section	Faculty Member for Section	Α	В	С	D	F	Р	NR	I	AU	W	Total
DEC	GR											
01	STAFF							12				12
02	STAFF							3				3
								15				
16 14 12 10 8 6 4												
Ů ,	A B C	D	F		Р	NF	₹	ı		ĀŪ	W	



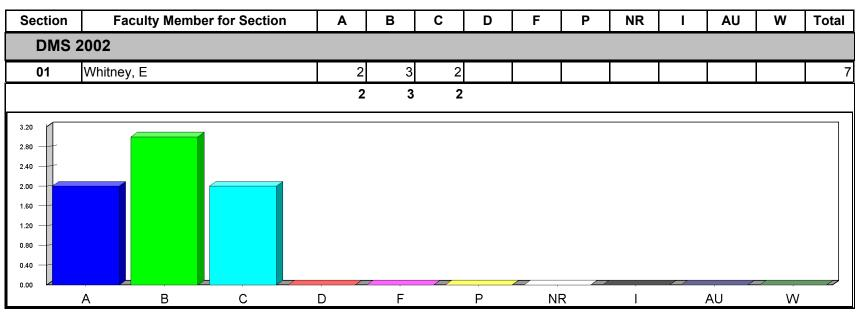
Date: 5/23/2019 Time: 03:22PM

Section	Faculty Member for Section	Α	В	С	D	F	Р	NR	I	AU	W	Total
DMS 1	1000											
C1	Leger,K	15	13	4								32
C6	Leger,K	13	11	3		1					1	29
		28	24	7		1					1	



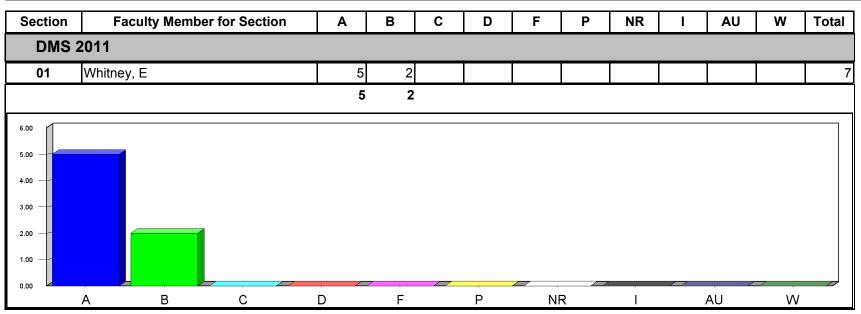


Date: 5/23/2019 Time: 03:22PM



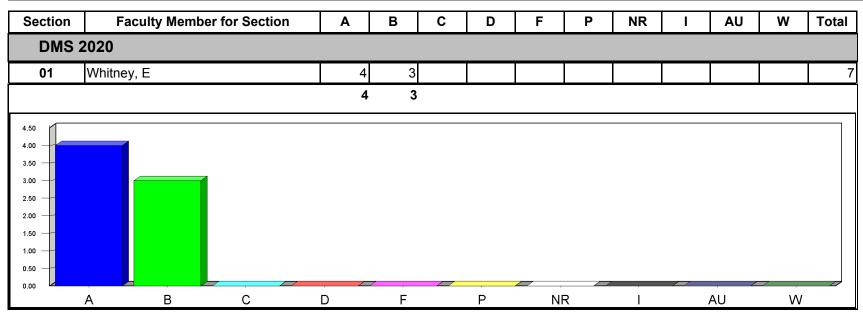


Date: 5/23/2019 Time: 03:22PM



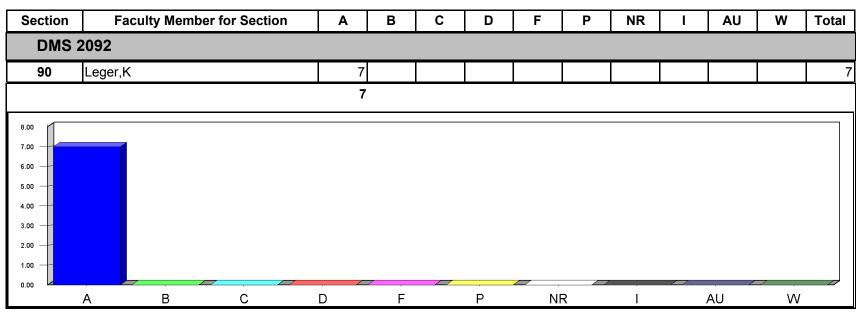


Date: 5/23/2019 Time: 03:22PM





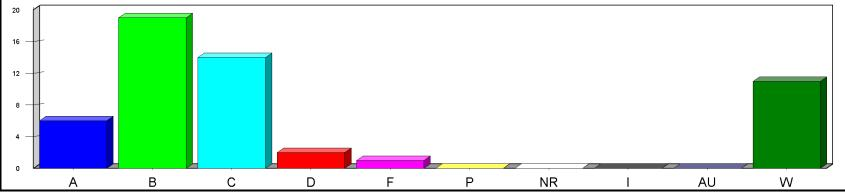
Date: 5/23/2019 Time: 03:22PM





Date: 5/23/2019 Time: 03:22PM

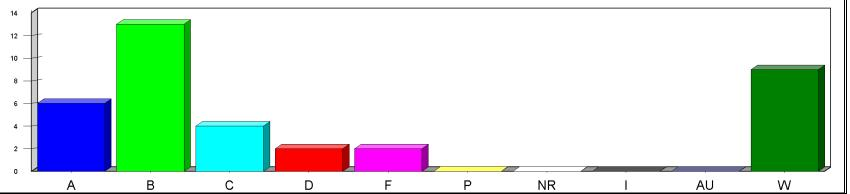
Section	Faculty Member for Section	Α	В	С	D	F	Р	NR	I	AU	W	Total
ECON	2000											
25	Bahloul, T	3	12	11		1					3	30
C1	Bergan, N	3	6	2	1						7	19
C6	Bergan, N		1	1	1						1	4
		6	19	14	2	1					11	
20												





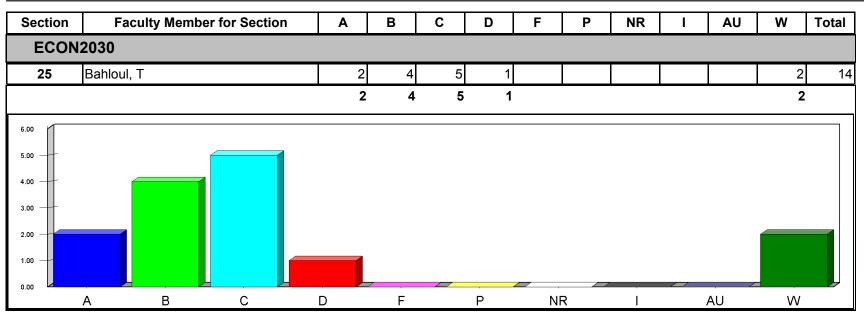
Date: 5/23/2019 Time: 03:22PM

ECON2010					_					
<b>25</b> Berga	ın, N	2	6	1	1	2			9	21
C1 Bahlo	ul, T	3	3	2						8
C6 Bahlo	ul, T	1	4	1	1					7
		6	13	4	2	2			9	





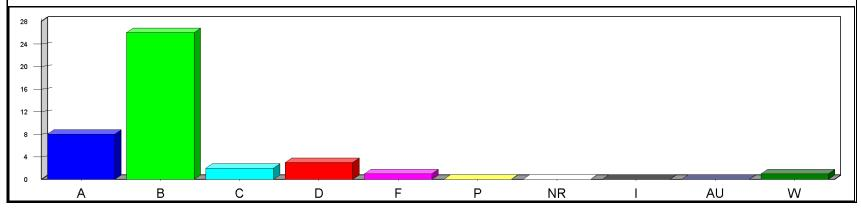
Date: 5/23/2019 Time: 03:22PM





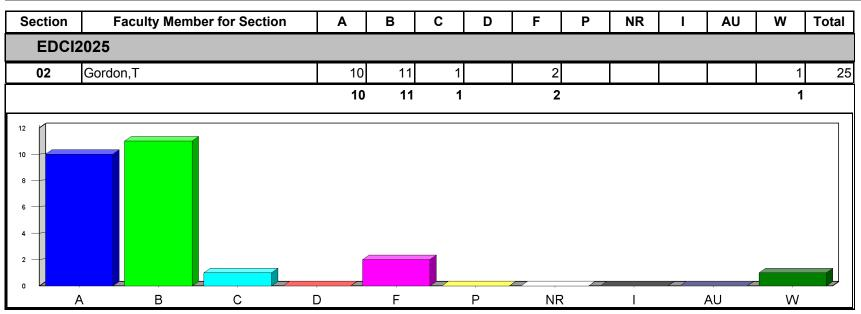
Date: 5/23/2019 Time: 03:22PM

Section	Faculty Member for Section	Α	В	С	D	F	Р	NR	I	AU	W	Total
EDCI1	1000											
01	Leslie,M	5	15	2	3							25
02	Street, M	3	11			1					1	16
		8	26	2	3	1					1	



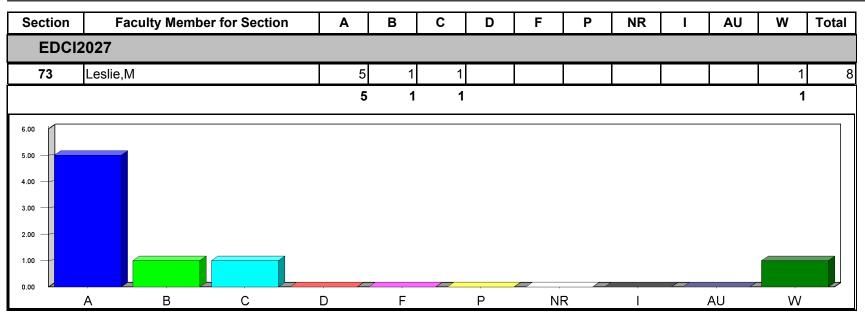


Date: 5/23/2019 Time: 03:22PM



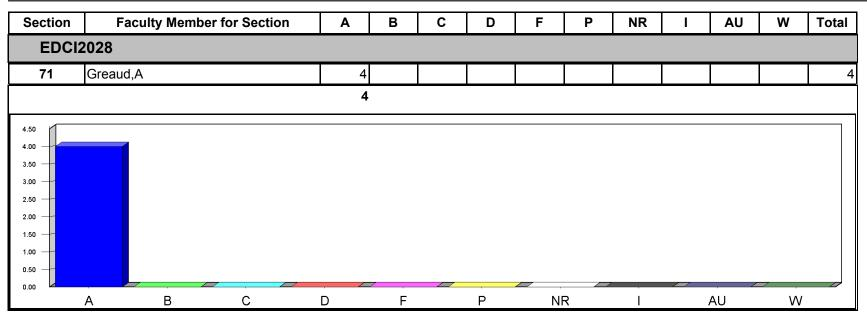


Date: 5/23/2019 Time: 03:22PM



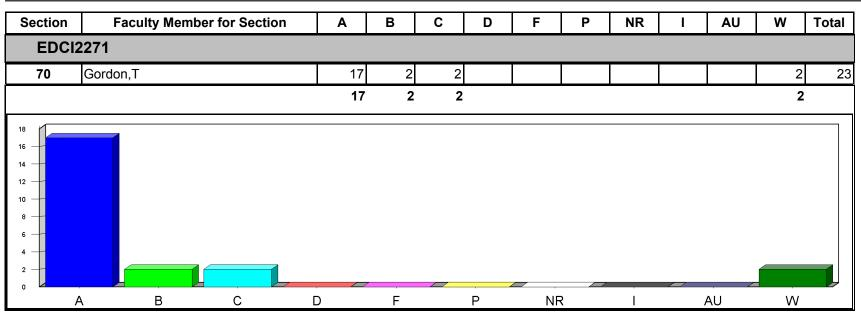


Date: 5/23/2019 Time: 03:22PM





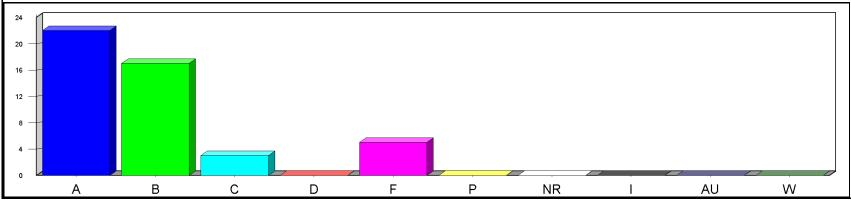
Date: 5/23/2019 Time: 03:22PM





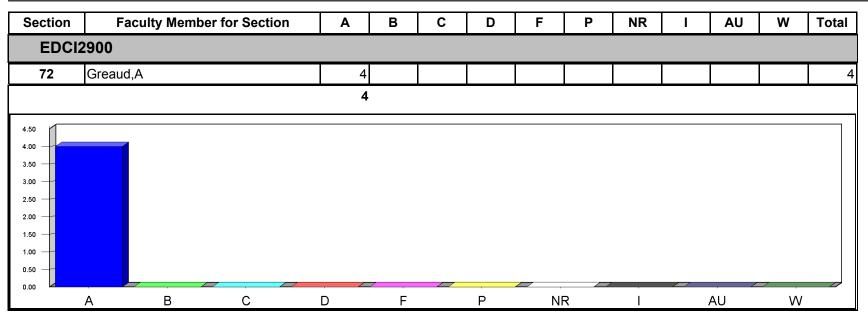
Date: 5/23/2019 Time: 03:22PM

Section	Faculty Member for Section	Α	В	С	D	F	Р	NR	I	AU	W	Total
EDC12	2700											
25	Gordon,T	18	7	2		3						30
26	Gordon,T	4	10	1		2						17
		22	17	3		5						





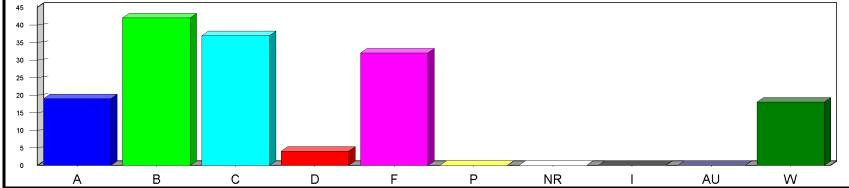
Date: 5/23/2019 Time: 03:22PM





Date: 5/23/2019 Time: 03:22PM

Section	Faculty Member for Section	Α	В	С	D	F	Р	NR	ı	AU	W	Tota
ENGL	.0001											
01	Wiltz,G	6	7	10		4					2	2
02	Fontenot,B	3	3	4	1	2					3	
03	Cavell,M	1	7	8	1	10					3	,
04	Miller, M.	3	7	1	2	3					1	
05	Street, M	3	3	7		4					1	
25	Johnson,CS	1	5	4		5					5	:
A1	Brown, C	2	10	3		4					3	
	•	19	42	37	4	32					18	
15												
35 30												



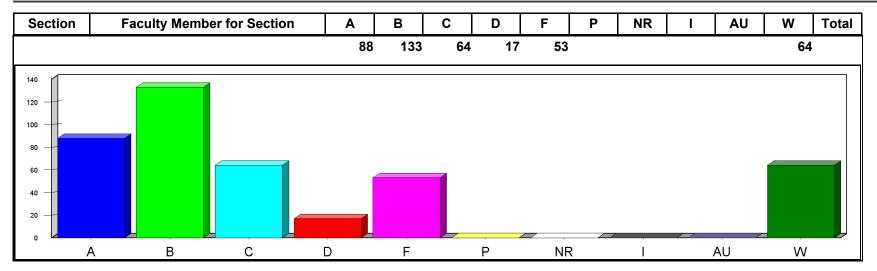


Date: 5/23/2019 Time: 03:22PM

Section	Faculty Member for Section	Α	В	С	D	F	Р	NR	I	AU	W	Total
ENGL	1001											
01	Langlois,D	8	16	2		3						29
02	Meche,J		9	4	2	2					9	26
03	Meche,J	1	5	3	1	8					7	25
04	Alleman,M		1	4	2	6					7	20
05	Spears,J	10	4	5	1	4					5	29
06	Cavell,M	7	15	4	1	1					2	30
08	Alleman,M		1	1	1	1					10	14
09	Cavell,M	5	12	9							4	30
11	Langlois,D	10	15	1	1	3						30
12	Fontenot,B	7	15	5		1					2	30
13	Langlois,D	6	15	3		4					2	30
25	Thibodea,J	5	7	3	1	7					7	30
26	Spears,J	5	2	8	6	4					6	31
50	Spears,J	3	2	2		2					1	10
<b>A</b> 1	Brown, C	7	5	3	1	7						23
D4	Pulling,D	6	1									7
D8	Johnson,CS	8	8	7							2	25



Date: 5/23/2019 Time: 03:22PM



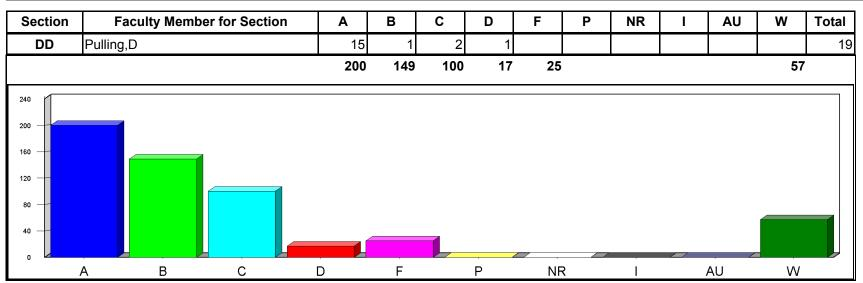


Date: 5/23/2019 Time: 03:22PM

Section	Faculty Member for Section	Α	В	С	D	F	Р	NR	I	AU	W	Total
ENGL	1002											
02	Meche,J		8	6	6	3					5	28
03	Langlois,D	14	12	2		1					1	30
04	Cavell,M	9	6	10		1					3	29
05	Fontenot,B	13	7	7							2	29
06	Spears,J	3	9	8	2	3					3	28
07	Fontenot,B	11	15	3							1	30
08	Meche,J	1	2	4	2	1					2	12
09	Cavell,M	13	9	6		1						29
11	Fontenot,B	15	8	5		1					1	30
12	Spears,J	10	2	9	1	2					4	
25	Meche,J	1	4	5	1	4					12	27
27	Thibodea,J	6	11	5	1	2					3	28
<b>A</b> 1	Brown, C	7	4	1	1	2					1	16
C1	Spears,J	16	3	1		2					7	
C6	Thibodea,J	1	3	5	1	1					9	
D1	SynborskiS	13	11	1	1							26
D2	Johnson,CS	3	2	12								17
D4	Dinallo,J	15	3	2								20
D5	Wimberley	11										11
D6	Pulling,D	6	9	2		1					1	19
D7	Pulling,D	2	3	1								6
D9	Johnson,CS	2	7								2	
DA	Wimberley	5	4									9
DB	Degeyter,H	1	4	2								7
DC	Degeyter,H	7	2	1								10

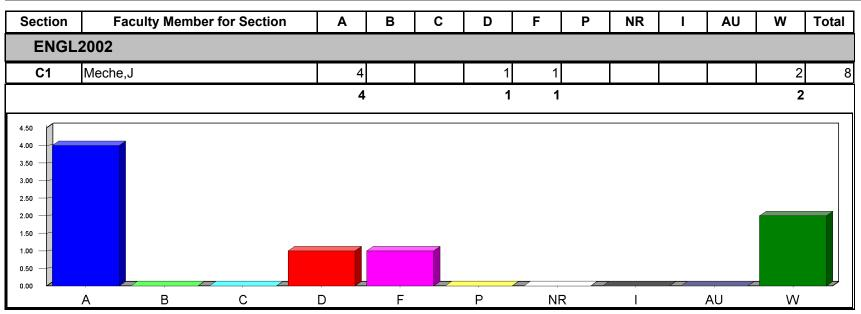


Date: 5/23/2019 Time: 03:22PM





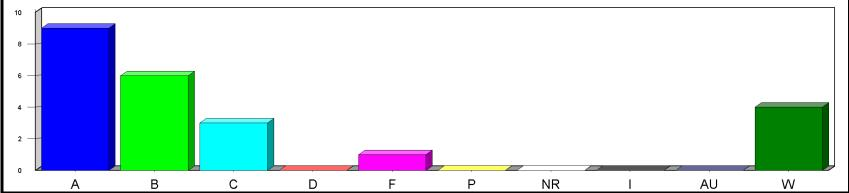
Date: 5/23/2019 Time: 03:22PM





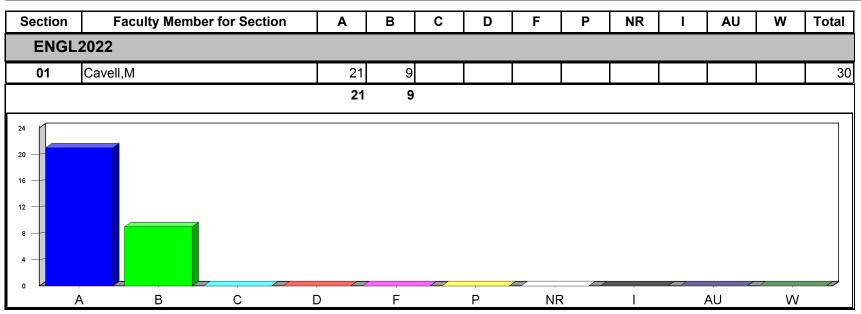
Date: 5/23/2019 Time: 03:22PM

Section	Faculty Member for Section	Α	В	С	D	F	Р	NR	ı	AU	W	Total
ENGL	2020											
01	Alleman,M	7	6	3		1					4	21
D1	Pulling,D	2										2
		9	6	3		1					4	
10 8												



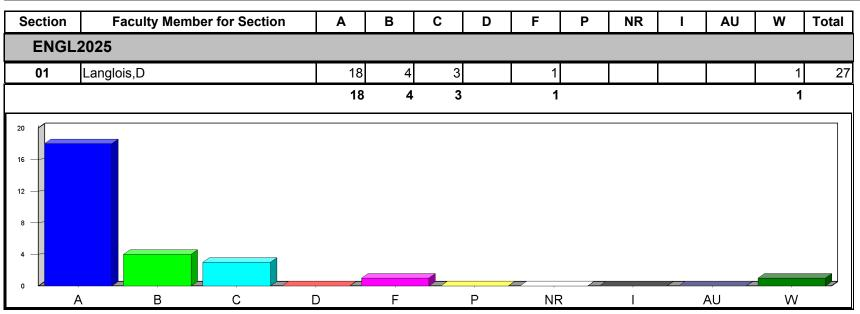


Date: 5/23/2019 Time: 03:22PM





Date: 5/23/2019 Time: 03:22PM



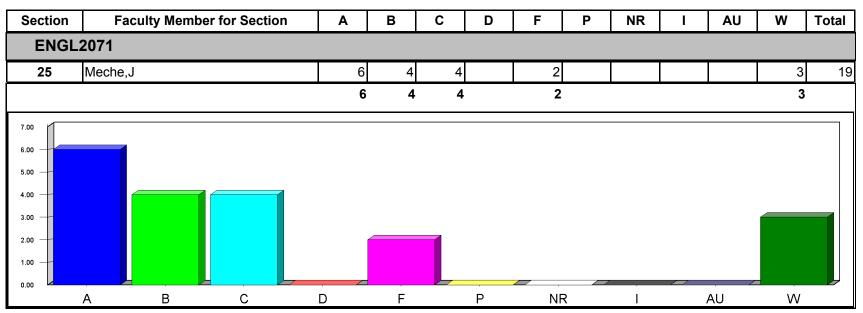


Date: 5/23/2019 Time: 03:22PM

Section	Faculty Member for Section	n A	В	С	D	F	Р	NR	I	AU	W	Total
ENGL	2027											
25	Alleman,M	5	7	8		1					3	24
		5	7	8		1					3	
9.00 8.00 7.00 6.00 5.00 4.00 2.00 1.00												
0.00	A B C	D	F		P	NF	₹	İ		AU	W	

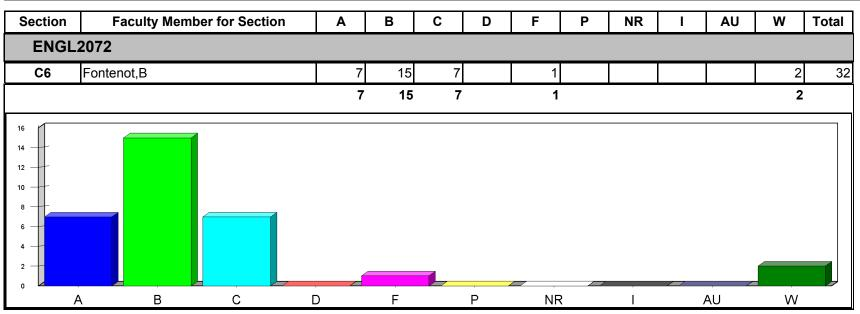


Date: 5/23/2019 Time: 03:22PM





Date: 5/23/2019 Time: 03:22PM



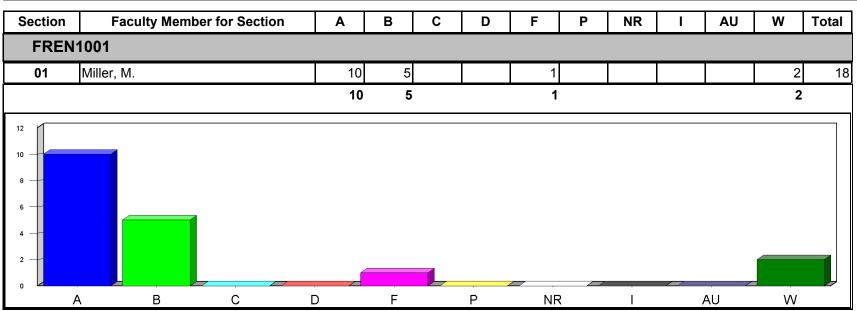


Date: 5/23/2019 Time: 03:22PM

Section	Faculty Mem	ber for Section	Α	В	С	D	F	Р	NR	ı	AU	W	Total
ENVS	1126												
25	Jariel,D		3	13	11	1	1					1	30
			3	13	11	1	1					1	
14 12 10 8 6 4 2													
Ů.	A B	Ċ	D	F		P	NF	₹	İ	ı	AU	W	

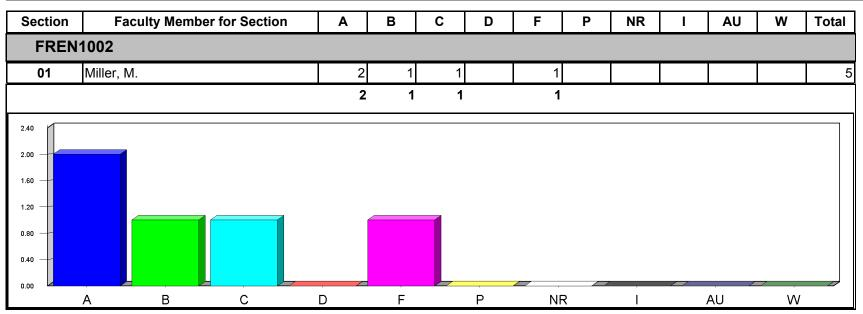


Date: 5/23/2019 Time: 03:22PM



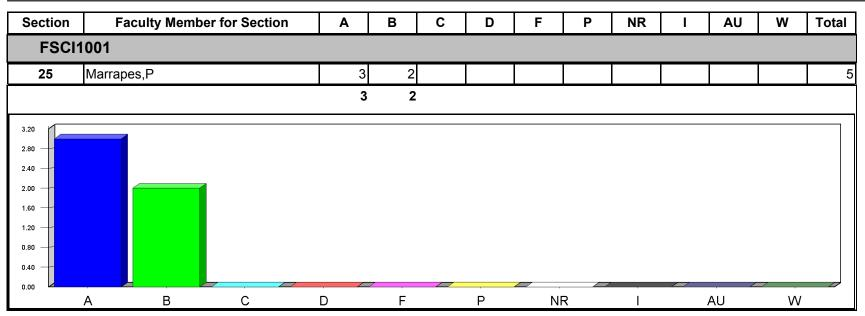


Date: 5/23/2019 Time: 03:22PM



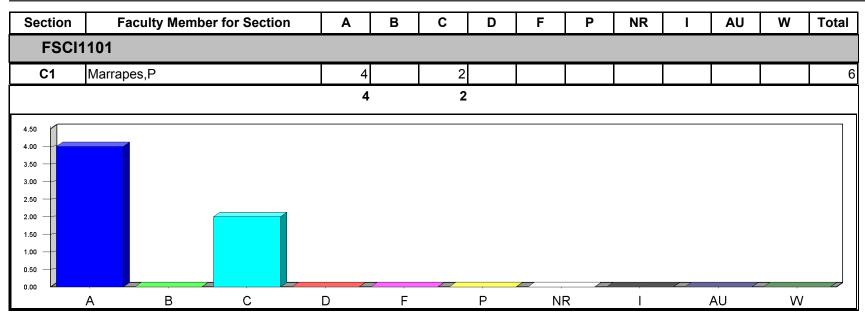


Date: 5/23/2019 Time: 03:22PM



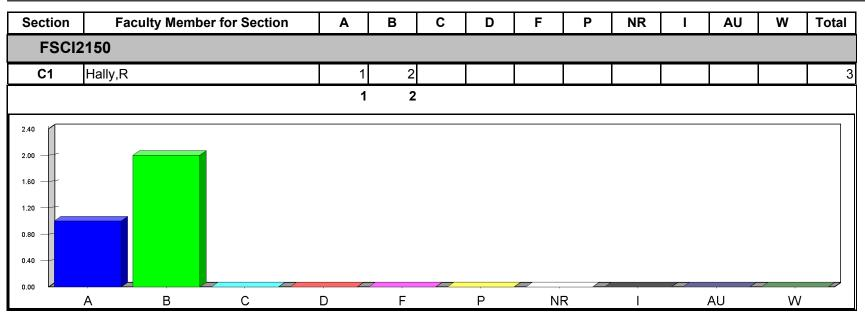


Date: 5/23/2019 Time: 03:22PM



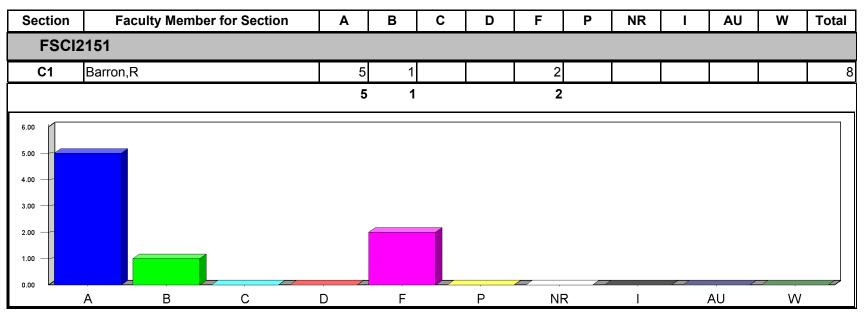


Date: 5/23/2019 Time: 03:22PM



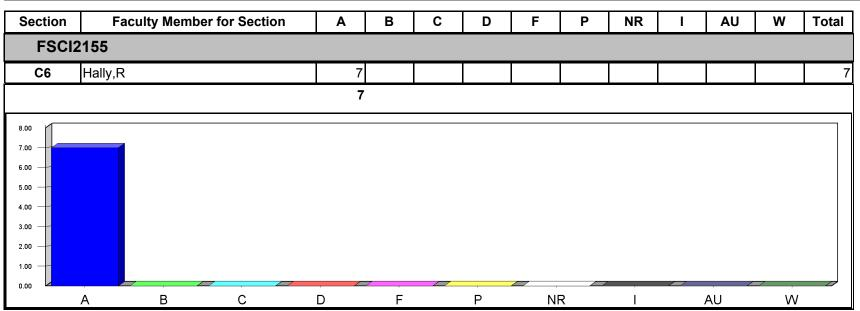


Date: 5/23/2019 Time: 03:22PM



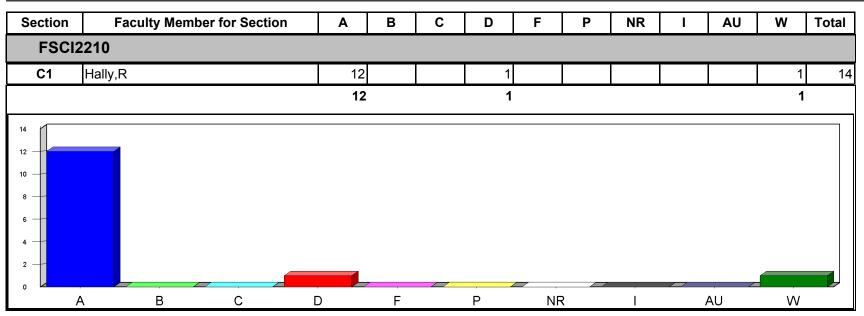


Date: 5/23/2019 Time: 03:22PM



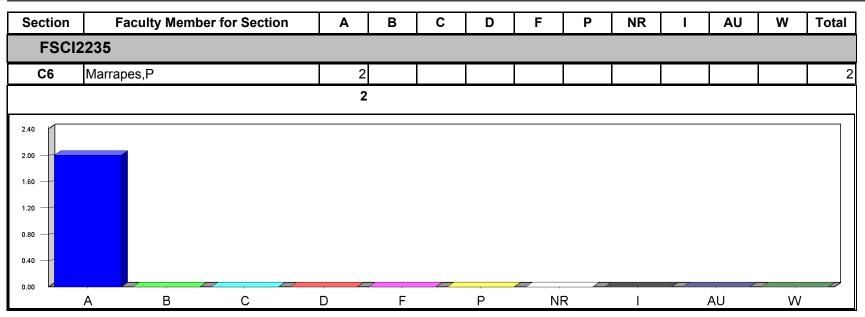


Date: 5/23/2019 Time: 03:22PM





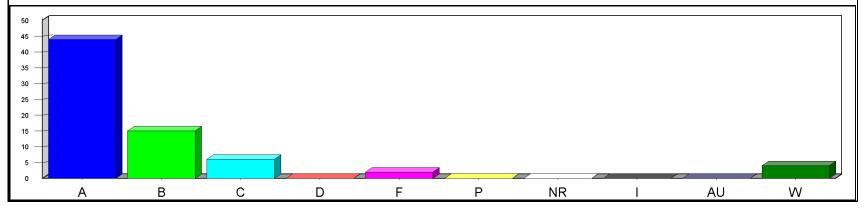
Date: 5/23/2019 Time: 03:22PM





Date: 5/23/2019 Time: 03:22PM

Section	Faculty Member for Section	Α	В	С	D	F	Р	NR	I	AU	W	Total
GEOG	1001											
25	Ardoin,J	22	8	3							2	35
C6	Ardoin,J	22	7	3		2					2	36
		44	15	6		2					4	'



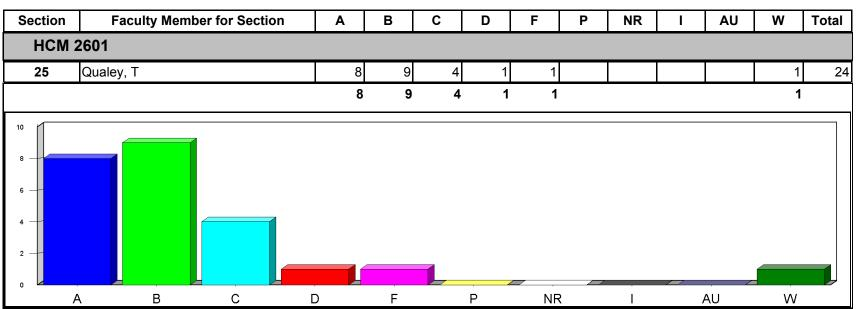


Date: 5/23/2019 Time: 03:22PM

Section	Faculty Member for Section	Α	В	С	D	F	Р	NR	I	AU	W	Total
GEOG	31003											
D1	Tsolakis,M	41	7									48
D2	Tsolakis,M	4	1								1	6
		45	8	}							1	
50												

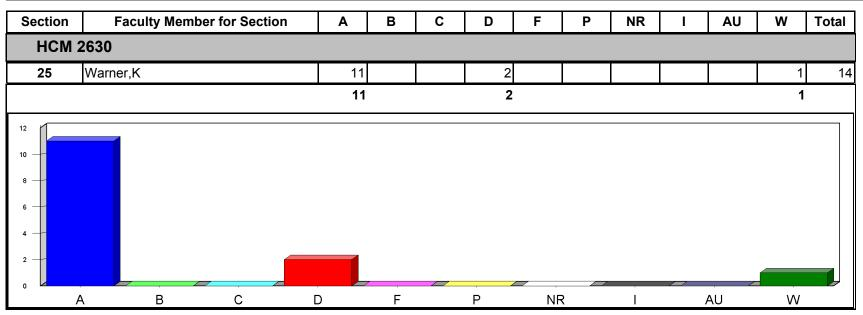


Date: 5/23/2019 Time: 03:22PM



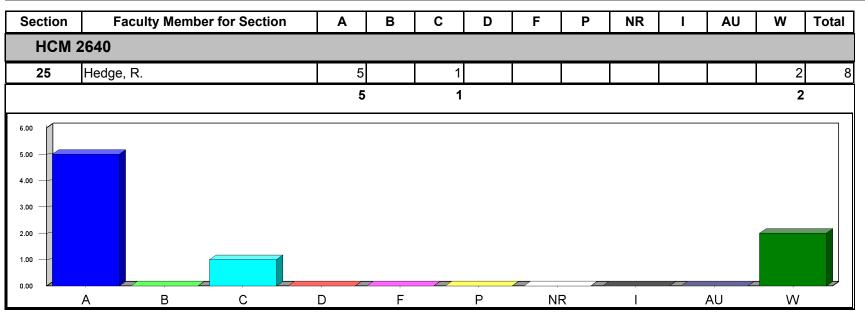


Date: 5/23/2019 Time: 03:22PM



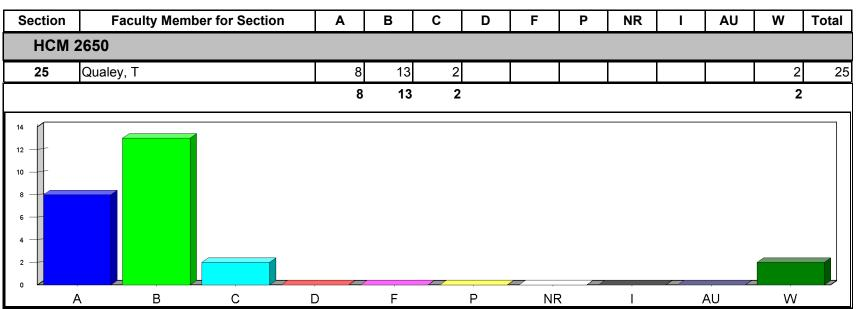


Date: 5/23/2019 Time: 03:22PM





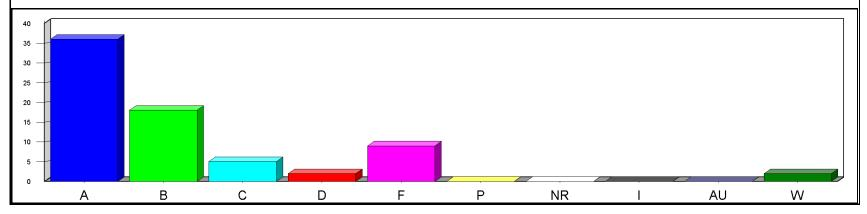
Date: 5/23/2019 Time: 03:22PM





Date: 5/23/2019 Time: 03:22PM

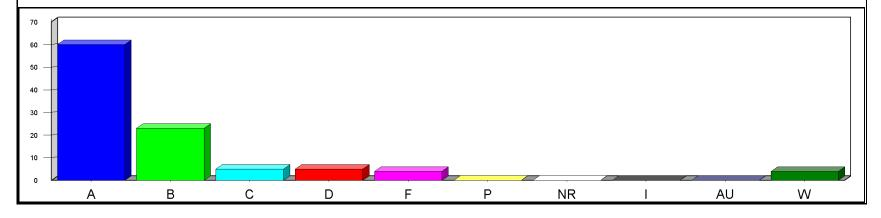
Section	Faculty Member for Section	Α	В	С	D	F	Р	NR	I	AU	W	Total
HIST1	001											
01	Quebedea,T	13	10	4	1	5					1	34
25	Sellers,W	23	8	1	1	4					1	38
		36	18	5	2	9					2	





Date: 5/23/2019 Time: 03:22PM

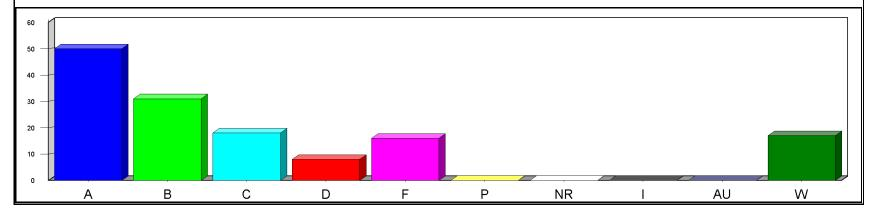
Section	Faculty Member for Section	Α	В	С	D	F	Р	NR	I	AU	W	Total
HIST	1003											
01	Quebedea,T	7	1		2	4					1	15
02	Alleman,M	4	3	3	2						3	15
D3	Smith,H	9	13	1	1							24
D4	Sellers,W	20	2									22
D5	Sellers,W	20	4	1								25
		60	23	5	5	4					4	





Date: 5/23/2019 Time: 03:22PM

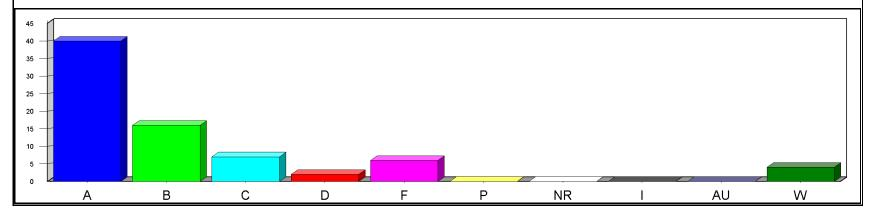
Section	Faculty Member for Section	Α	В	С	D	F	Р	NR	I	AU	W	Total
HIST	2055											
01	Quebedea,T	8	4		1	7					3	23
25	Sellers,W	31	3	2	1						1	38
26	Gaspard,R	5	13	8	2	2					8	38
C6	Gaspard,R	6	11	8	4	7					5	41
		50	31	18	8	16					17	





Date: 5/23/2019 Time: 03:22PM

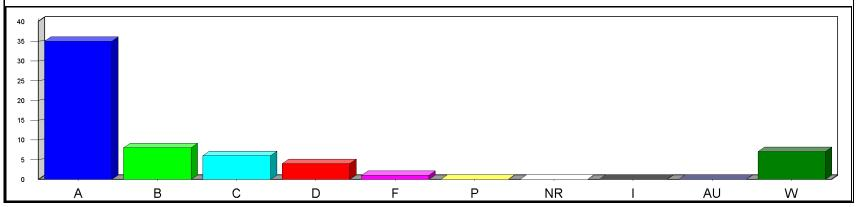
Section	Faculty Member for Section	Α	В	С	D	F	Р	NR	I	AU	W	Total
HIST	2057											
01	Clark,C	13	8	3	2	2					2	30
03	Quebedea,T	3	5	2		3					2	15
D1	Sellers,W	17	1	2		1						21
D2	Smith,H	7	2									9
		40	16	7	2	6					4	1





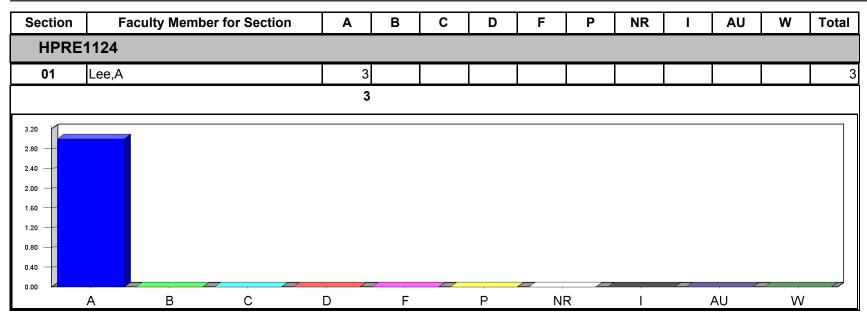
Date: 5/23/2019 Time: 03:22PM

Section	Faculty Member for Section	Α	В	С	D	F	Р	NR	I	AU	W	Total
HIST	2071											
01	Throop, V	4	4	5	3						5	21
25	Sellers,W	31	4	1	1	1					2	40
		35	8	6	4	1					7	





Date: 5/23/2019 Time: 03:22PM





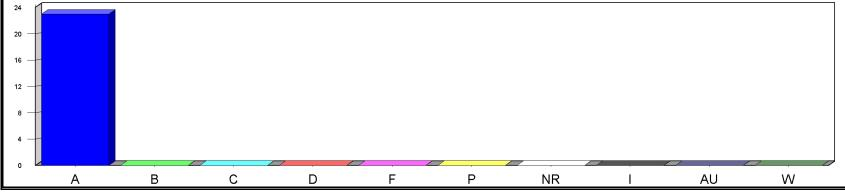
Date: 5/23/2019 Time: 03:22PM

Section	Faculty Member for Section	Α	В	С	D	F	Р	NR	I	AU	W	Total
HPRE	1142											
01	Orgain,A	11	1							1		13
02	Orgain,A	8										8
53	Willis,J	7										7
		26	1							1		
28 24 20 16 12 8 4												
	A B C [	)	F		Р	NF	₹	I		AU	W	



Date: 5/23/2019 Time: 03:22PM

Section	Faculty Member for Section	Α	В	С	D	F	Р	NR	1	AU	W	Total
HPRE	1146											
01	Clemons, A	4										
03	Lee,A	2										2
04	Lee,A	7										7
51	Willis,J	10										10
		23										
24												





Date: 5/23/2019 Time: 03:22PM

Section	Faculty Member for Section	Α	В	С	D	F	Р	NR	ı	AU	W	Total
HPRE	1242											
02	Orgain,A	2										2
53	Willis,J	8										8
		10										
12 10 8 6 4 2												
	A B C I	D	F		Р	NF	₹	İ		AU	W	



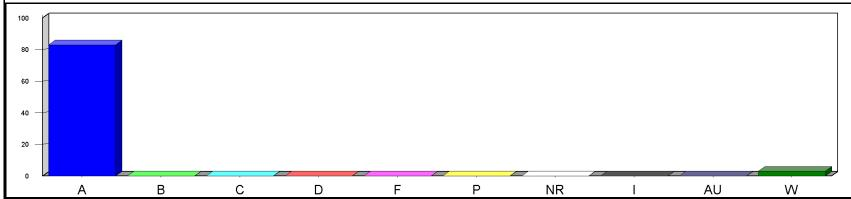
Date: 5/23/2019 Time: 03:22PM

Section	Faculty Member for Section	Α	В	С	D	F	Р	NR	I	AU	W	Total
HPRE	1246											
03	Lee,A	3										3
04	Lee,A	2										2
51	Willis,J	13									1	14
		18									1	
16 ————————————————————————————————————												
0 M	A B C	D	F		P	NF	₹			AU	W	



Date: 5/23/2019 Time: 03:22PM

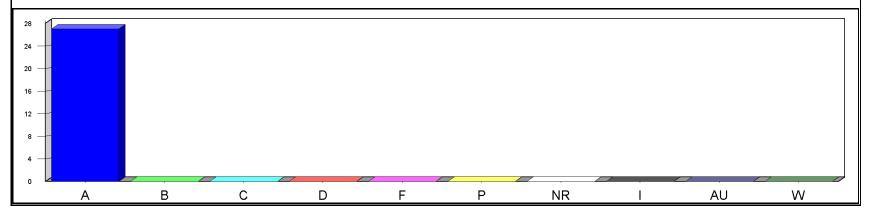
Section	Faculty Member for Section	Α	В	С	D	F	Р	NR	I	AU	W	Total
HPRE	1502											
01	Willis,J	21									1	22
02	Clemons, A	8									1	Ç
03	Lee,A	11										1′
04	Starks, B	15									1	16
05	Mcreynol,J	15										15
06	McGimsey,I	13										13
		83									3	





Date: 5/23/2019 Time: 03:22PM

Section	Faculty Member for Section	Α	В	С	D	F	Р	NR	1	AU	W	Total
HPRE	1504											
01	Willis,J	8										3
02	Clemons, A	10										10
03	Lee,A	8										8
06	McGimsey,I	1										1
		27										





Date: 5/23/2019 Time: 03:22PM

ΑU

W

## Grade Distribution by Course Semester: SP Year: 2019

Ρ

NR

Section	Faculty Member for Section	Α	В	С	D	F	Р	NR	ı	AU	W	Total
HPRE	1600											
01	Clemons, A	7	3									10
C1	Andrus,R	8	7	5								20

F

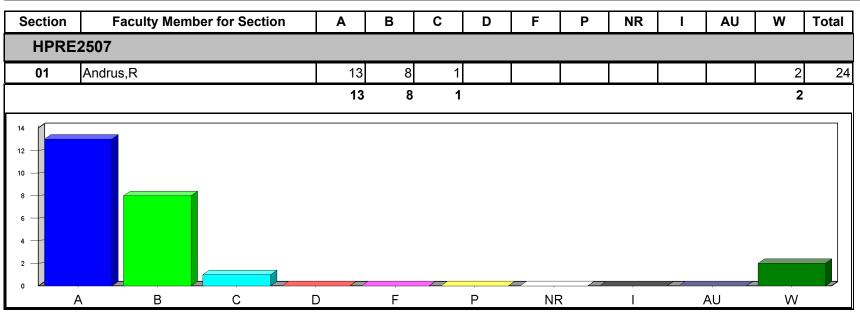
С

В

D

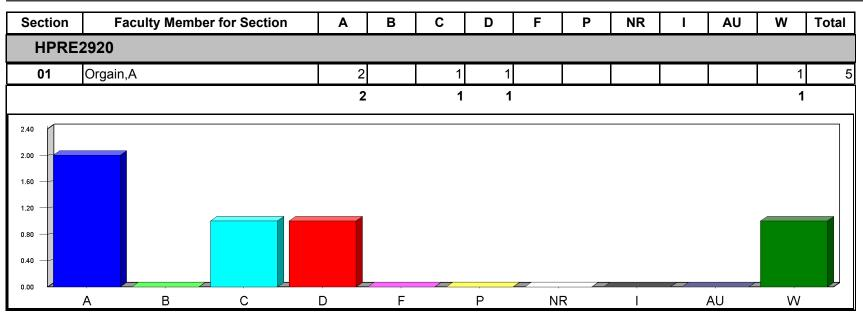


Date: 5/23/2019 Time: 03:22PM



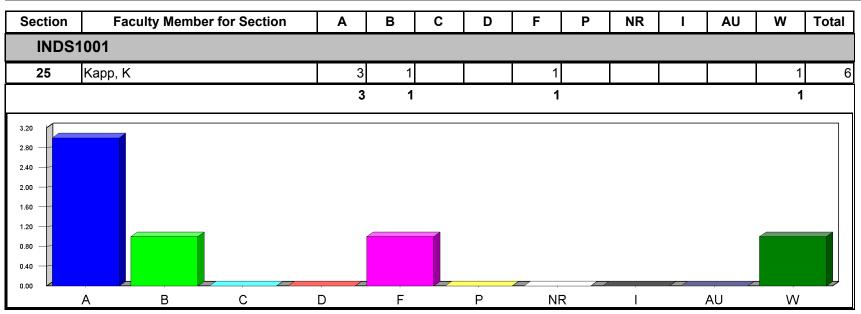


Date: 5/23/2019 Time: 03:22PM





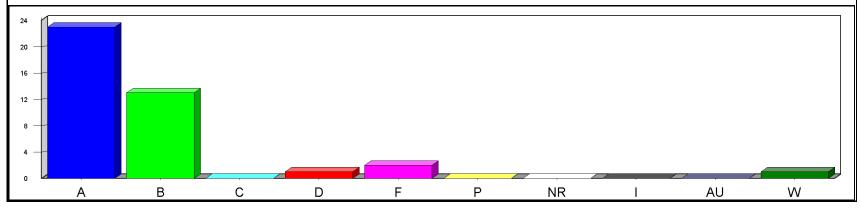
Date: 5/23/2019 Time: 03:22PM





Date: 5/23/2019 Time: 03:22PM

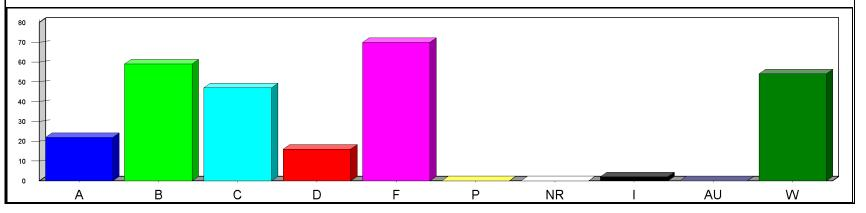
Section	Faculty Member for Section	Α	В	С	D	F	Р	NR	I	AU	W	Total
ISDS	2100											
25	May,N	14	9		1	1						25
26	May,N	9	4			1					1	15
		23	13		1	2					1	





Date: 5/23/2019 Time: 03:22PM

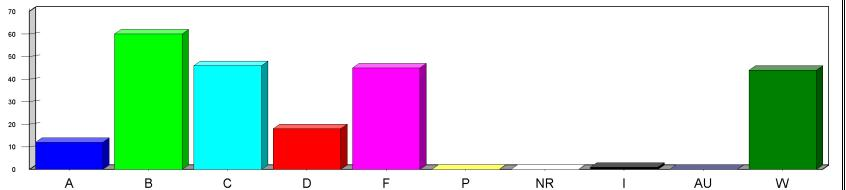
Section	Faculty Member for Section	Α	В	С	D	F	Р	NR	I	AU	W	Total
MATH	0001											
01	Mahoney,M	1	4	6	3	9					4	27
02	Andrus,R	1	7	9	2	7					2	28
03	Mahoney,M	4	6	7	3	6					2	28
25	Mahoney,M	4	7	8	1	4			1		5	30
80	Vidrine, J	3	4	5		6					8	26
81	Jean, J	2	2		1	2					4	11
82	Orgain,A	2	3	4	1	5					3	18
83	ThibodeauJ		2	1	1	6			1		4	15
84	Henry, H	1	3		1	6					2	13
85	AndrepontT		7	1	1	5					11	25
86	Fowler,P		3			2						5
A2	Lachney, V	4	5	2	1	6					5	23
A4	Semones, G		4	4	1	6					4	19
D1	Semones, G		2									2
		22	59	47	16	70			2		54	





Date: 5/23/2019 Time: 03:22PM

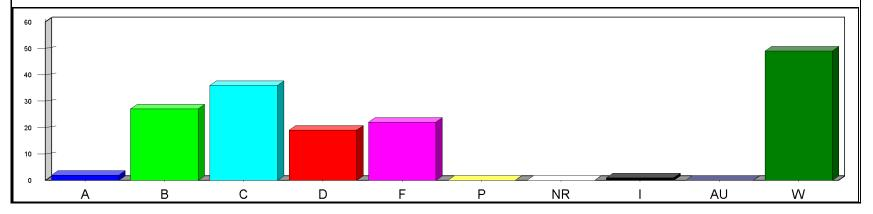
Section	Faculty Member for Section	Α	В	С	D	F	Р	NR	ı	AU	W	Total
MATH	0015											
01	Vidrine, E	3	1	5	4	2					7	2
02	AndrepontT			4	7	4					6	2
25	Vidrine, E		4	6	4	2					4	2
80	Vidrine, E	1	7	4		3					2	
81	Henry, H	1	9	4		7			1		5	
82	AndrepontT	1	9	4	1	2					7	
84	AndrepontT	1	5	2	1	8					3	
85	ThibodeauJ	3	7	5		8					2	
86	Fowler,P			1							3	
87	AndrepontT		5	5		7					3	
88	Dunlap,A		2	2		2					2	
D1	Stutes, N	2	11	4	1							
		12	60	46	18	45			1		44	





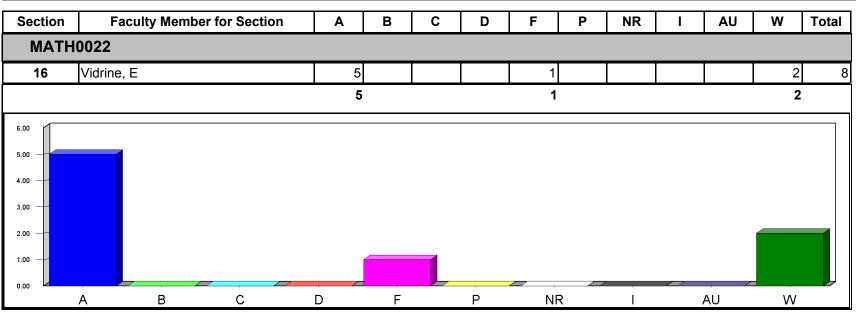
Date: 5/23/2019 Time: 03:22PM

Section	Faculty Member for Section	Α	В	С	D	F	Р	NR	I	AU	W	Total
MATH	10021											
01	AndrepontT		5	7	2	6					8	28
02	Martel,G		1	8	6	4					9	28
25	Dunlap,A		3	4	3	4					12	26
80	ThibodeauJ		6	4	2	6			1		9	28
<b>A</b> 1	Semones, G		3	4	3	2					4	1
А3	Lachney, V	2	6	6	3						6	2
D1	Dunlap,A			1							1	:
D2	Stalsby, S		3	2	·	·					·	,
		2	27	36	19	22			1		49	





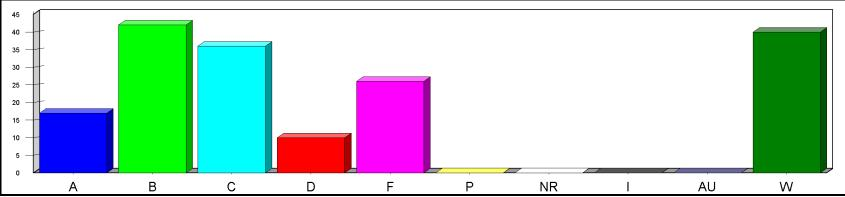
Date: 5/23/2019 Time: 03:22PM





Date: 5/23/2019 Time: 03:22PM

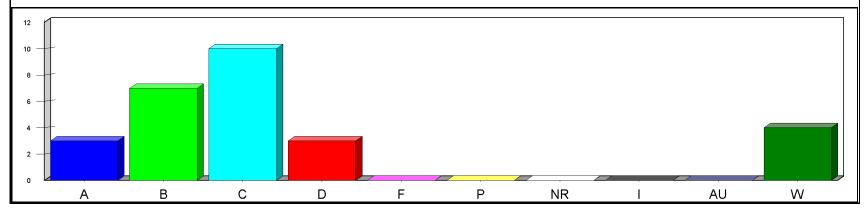
Section	Faculty Member for Section	Α	В	С	D	F	Р	NR	I	AU	W	Total
MATH	11015											
01	Martel,G	3	3	2	4	3					10	2
04	Jean, J		3	3	2	2					3	1
05	Martel,G	1	2	5		2					2	1
16	Dunlap,A		3	5	1	5					4	1
25	Martel,G	3	5	7	1	5					7	2
80	ThibodeauJ	3	10	5	2	1					3	2
81	ThibodeauJ	4	11	3		2					5	2
82	Henry, H	2	3	4		3					5	1
C1	Semones, G	1	2	2		3					1	
	•	17	42	36	10	26			,		40	





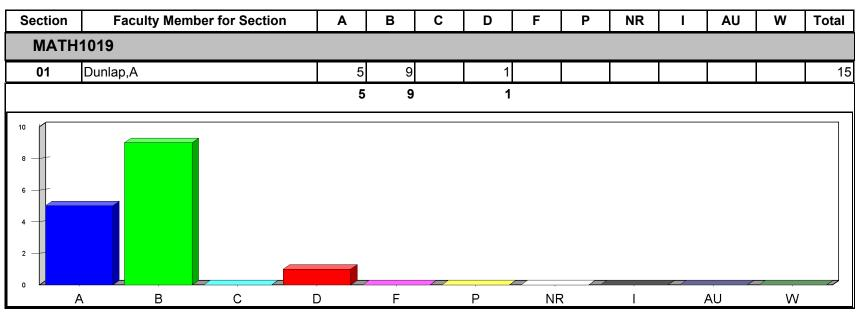
Date: 5/23/2019 Time: 03:22PM

Section	Faculty Member for Section	Α	В	С	D	F	Р	NR	I	AU	W	Total
MATH	1018											
01	Martel,G	2	3	4	2						4	15
02	Martel,G	1	4	6	1							12
		3	7	10	3						4	





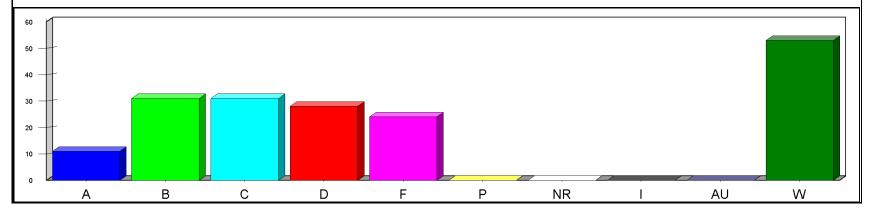
Date: 5/23/2019 Time: 03:22PM





Date: 5/23/2019 Time: 03:22PM

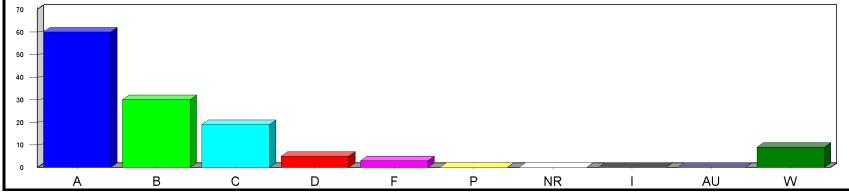
Section	Faculty Member for Section	Α	В	С	D	F	Р	NR	I	AU	W	Total
MATH	l1021											
01	Jean, J		1	4	8	3					5	21
02	Escude',W	1	2	4		5					13	25
03	Henry, H	1	6	5	3	3					11	29
05	Escude',W			4	7	2					9	22
16	Vidrine, E	3	7	7	2	4					6	29
25	Escude',W	1	5	2	5	5					8	26
<b>A</b> 1	Semones, G	1	4	4	3	2					1	15
D1	Boffenmyer	4	6	1								11
		11	31	31	28	24					53	





Date: 5/23/2019 Time: 03:22PM

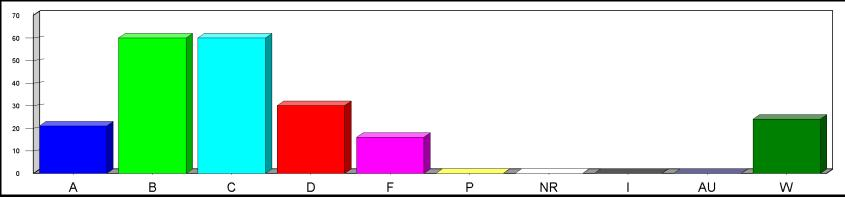
Section	Faculty Member for Section	Α	В	С	D	F	Р	NR	- 1	AU	W	Total
MATH	11022											
01	Dunlap,A	1	5	7	4	3						2
02	Escude',W	4	1	1							3	
03	Escude',W	6	9	4	1						5	2
D1	Sonnier,R	13	4	6							1	2
D3	Thevenot,M	6	2	1								
D4	Boffenmyer	17	7									2
D5	McCoy,S	13	2									1
	•	60	30	19	5	3					9	
70 60 50												





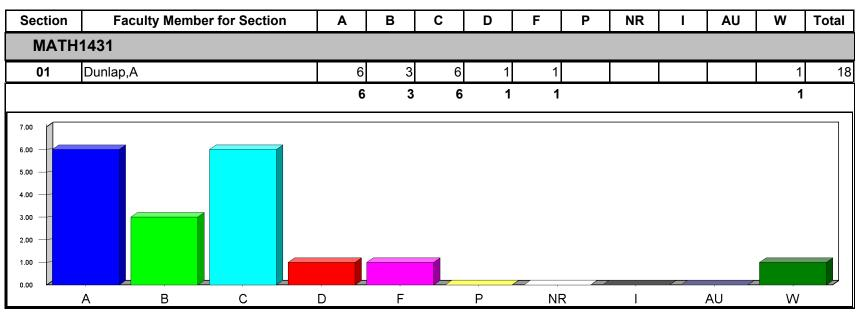
Date: 5/23/2019 Time: 03:22PM

Section	Faculty Member for Section	Α	В	С	D	F	Р	NR	- 1	AU	W	Tota
MATH	1425											
01	Henry, H	2	5	9	8	5					3	;
02	Henry, H	4	21	11	2	1					1	4
03	Jean, J	3	8	10	9	2					4	,
04	Vidrine, E	9	12	11	5						2	;
05	Jean, J	1	7	10	4	3					5	;
25	Vidrine, E	2	6	6	2	3					6	:
C7	Semones, G		1	3		2					3	
		21	60	60	30	16					24	





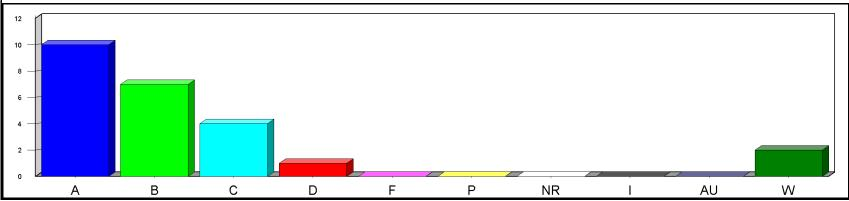
Date: 5/23/2019 Time: 03:22PM





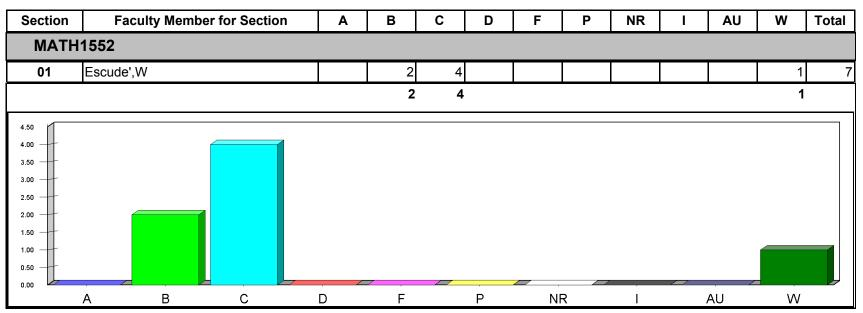
Date: 5/23/2019 Time: 03:22PM

Section	Faculty Member for Section	Α	В	С	D	F	Р	NR	I	AU	W	Total
MATH	1550											
01	Jean, J	2	3	4	1						1	1
D1	Sonnier,R	8	4								1	13
		10	7	4	1						2	



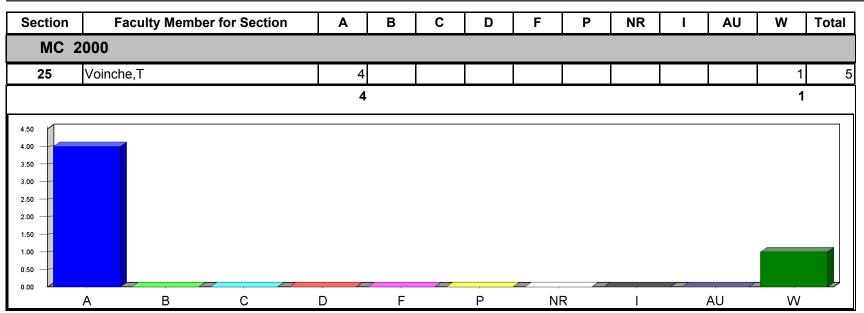


Date: 5/23/2019 Time: 03:22PM



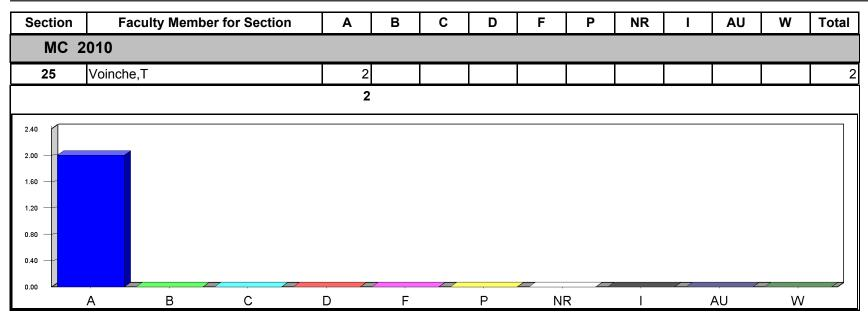


Date: 5/23/2019 Time: 03:22PM



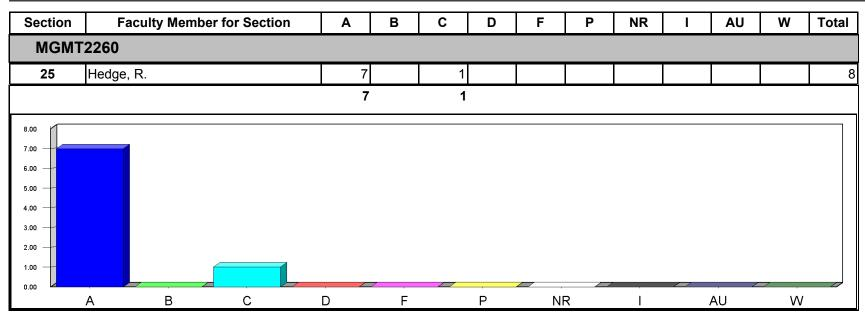


Date: 5/23/2019 Time: 03:22PM



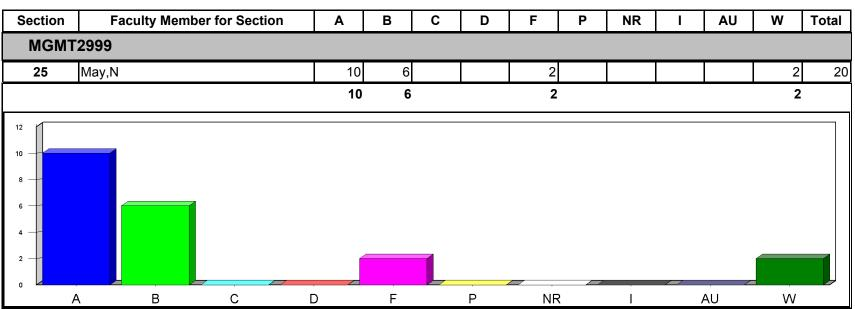


Date: 5/23/2019 Time: 03:22PM



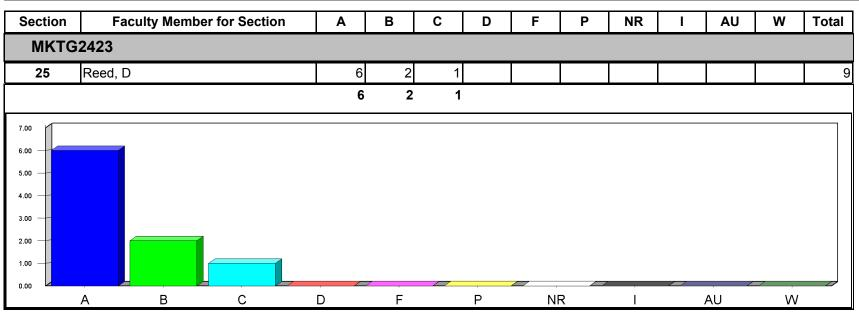


Date: 5/23/2019 Time: 03:22PM



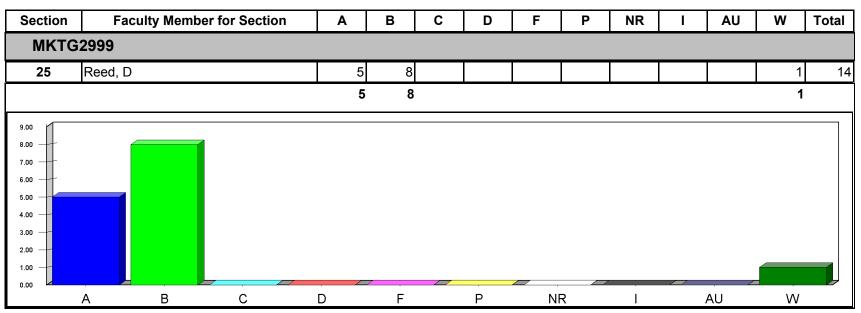


Date: 5/23/2019 Time: 03:22PM





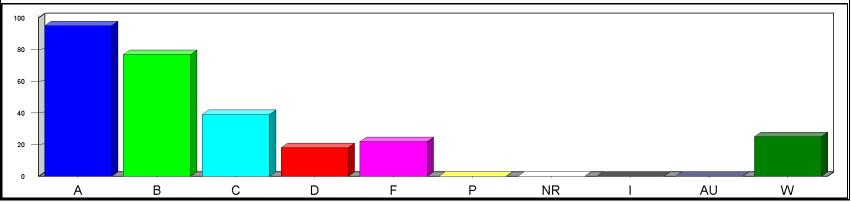
Date: 5/23/2019 Time: 03:22PM





Date: 5/23/2019 Time: 03:22PM

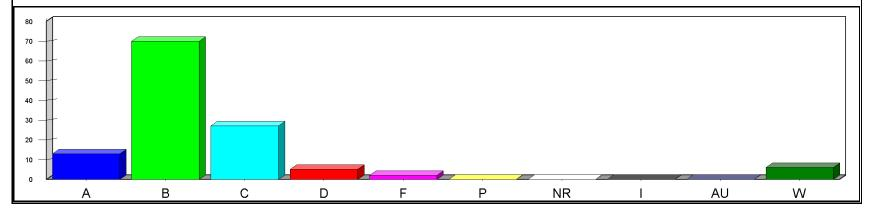
Section	Faculty Member for Section	Α	В	С	D	F	Р	NR	I	AU	W	Total
MUS	1751											
01	Evans,L	2	2	1		1						6
25	Jones,Clin	32	9	2	1						1	45
26	Jones,Clin	19	16	3	2	1					3	44
27	Jones,Clin	22	12	4	1	3					3	45
28	Locy,R	1	10	10	7	6					7	41
29	Locy,R		7	11	3	4					3	28
<b>A</b> 1	Evans,L	3	8	1		5					7	24
C1	Locy,R		4	5	4	2					1	16
D1	West, A	1										1
D2	Goldman, L	15	9	2								26
		95	77	39	18	22			-	-	25	





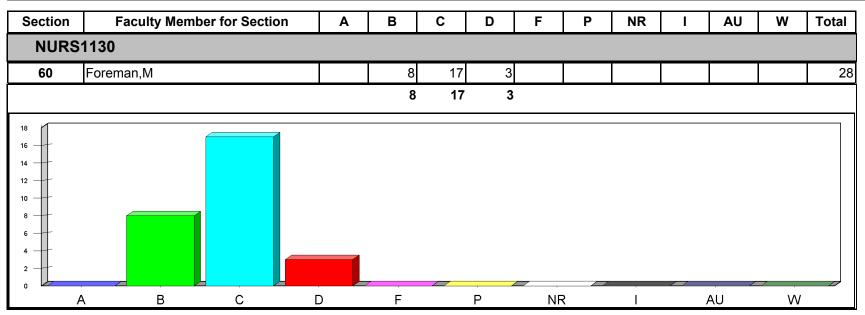
Date: 5/23/2019 Time: 03:22PM

Section	Faculty Member for Section	Α	В	С	D	F	Р	NR	I	AU	W	Total
NURS	1000											
25	Stewart, M	7	16	7	1						1	32
26	Deshotel,E		20	9							2	31
27	Stewart, M	6	16	4	2	1					1	30
28	Wolf, A		18	7	2	1					2	30
		13	70	27	5	2					6	



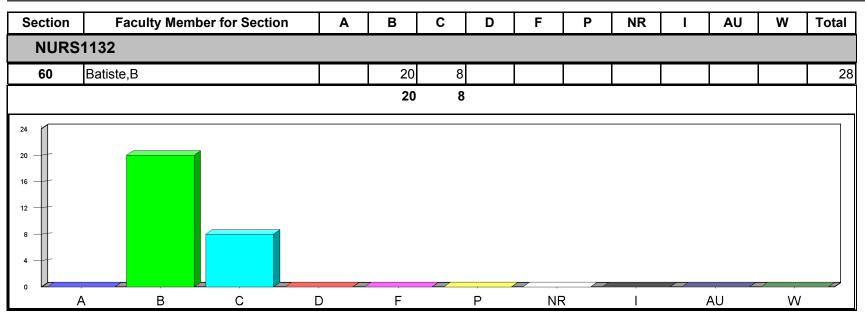


Date: 5/23/2019 Time: 03:22PM





Date: 5/23/2019 Time: 03:22PM





Date: 5/23/2019 Time: 03:22PM

Section	Faculty Member for Section	Α	В	С	D	F	Р	NR	I	AU	W	Total
NURS	1135											
90	Stewart, M						10					10
91	LaFleur,L						10					10
92	Morris, D						8					8
							28					
28 24 20 16 12 8 4 4 7 0	A B C	D	F		P	NF				AU	W	

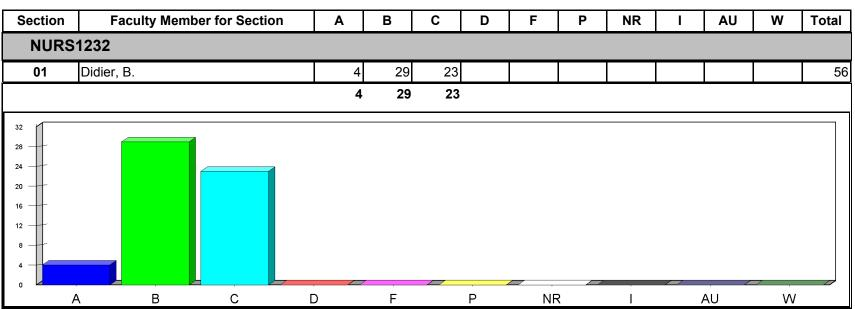


Date: 5/23/2019 Time: 03:22PM

Section	Faculty Men	nber for Section	Α	В	С	D	F	Р	NR	I	AU	W	Total
NURS	1230												
01	Didier, B.		2	23	28	3							56
			2	23	28	3							
32 28 24 20 16 12 8 4													
ŀ	<b>А</b> В	С	D	F		Р	NF	₹	<u> </u>		AU	W	



Date: 5/23/2019 Time: 03:22PM





Date: 5/23/2019 Time: 03:22PM

## Grade Distribution by Course Semester: SP Year: 2019

NR

ΑU

W

Ρ

Section	Faculty Member for Section	Α	В	С	D	F	Р	NR	I	AU	W	Total
NURS	1235											
90	Poole, F						10					10
91	Doucet,R						10					10
92	Didier, B.						8					8
93	Lejeune,M						9					9
94	Arnaud, E						10					10
95	Ortego, T						9					9
							56					
60 50 40 30 20												

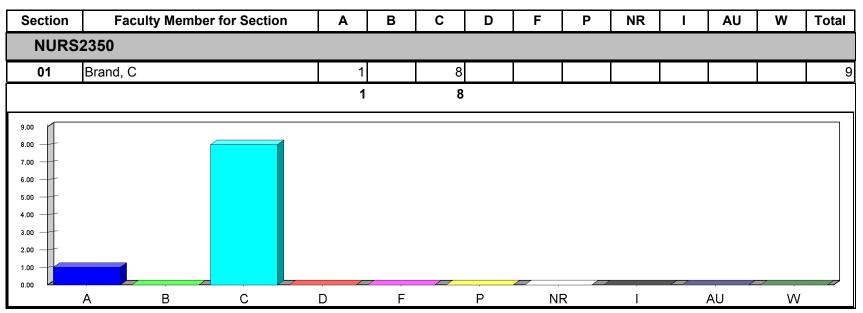
С

В

D

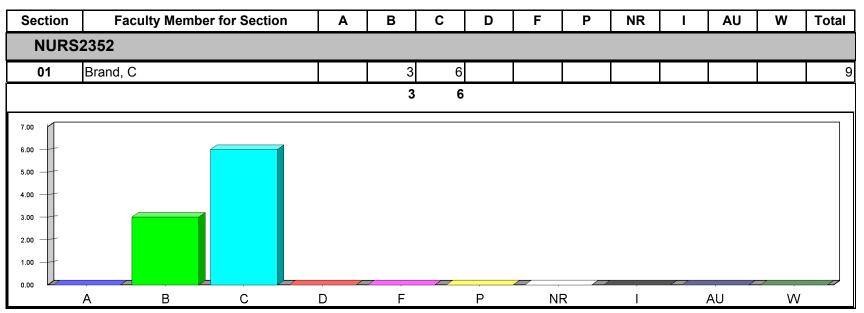


Date: 5/23/2019 Time: 03:22PM



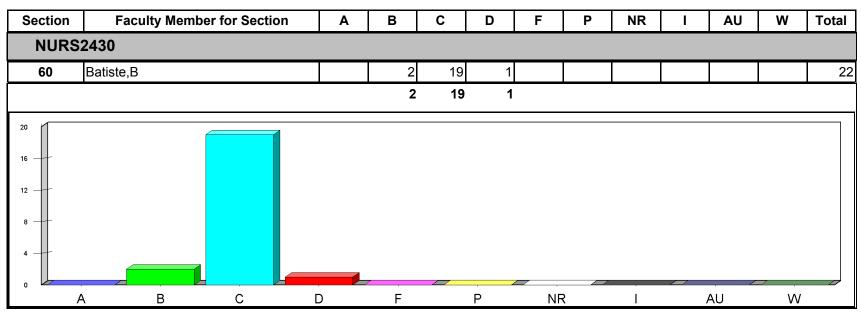


Date: 5/23/2019 Time: 03:22PM



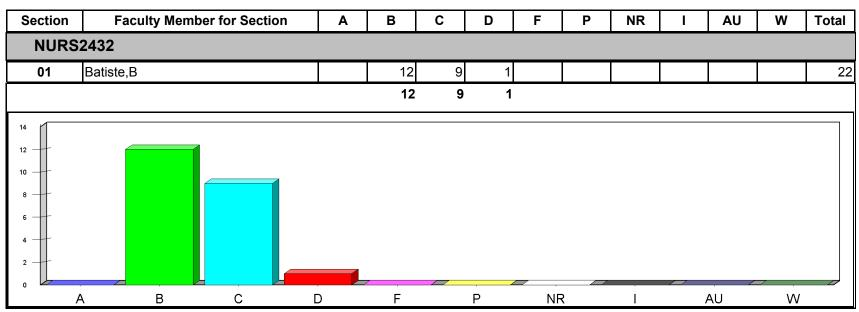


Date: 5/23/2019 Time: 03:22PM





Date: 5/23/2019 Time: 03:22PM



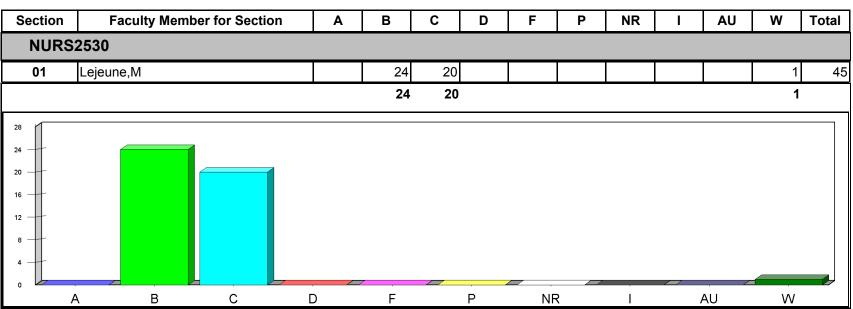


Date: 5/23/2019 Time: 03:22PM

Section	Faculty Member for Section	Α	В	С	D	F	Р	NR	I	AU	w	Total
NURS	2435											
90	L'Hote,W						8					8
91	Klentzma,A						7					7
92	Moore, B						7					7
							22					
24 20 16 12 8 4												
,	A B C	D	F		Р	NF	?	ı		AU	W	

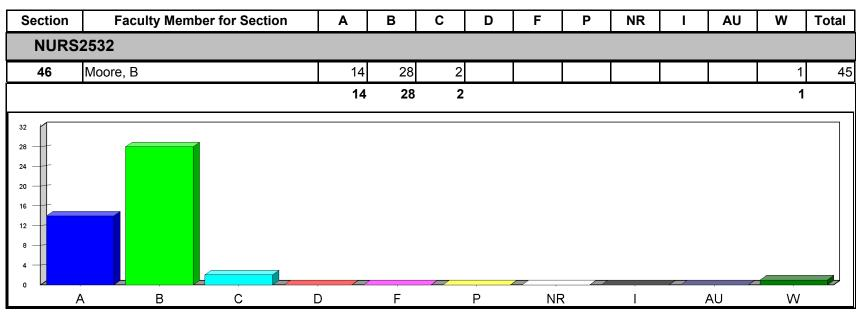


Date: 5/23/2019 Time: 03:22PM





Date: 5/23/2019 Time: 03:22PM





Α

В

### Louisiana State University at Eunice

Date: 5/23/2019 Time: 03:22PM

## Grade Distribution by Course Semester: SP Year: 2019

NR

Ρ

ΑU

W

Section	Faculty Member for Section	Α	В	С	D	F	Р	NR	I	AU	W	Total
NURS	2535											
90	Simoneau,M						7					7
91	Moore, B						10					10
92	Deshotel,E						8				1	9
93	Savant,S						9					9
94	Wolf, A						10					10
							44				1	
50 45 40 35 30 25												

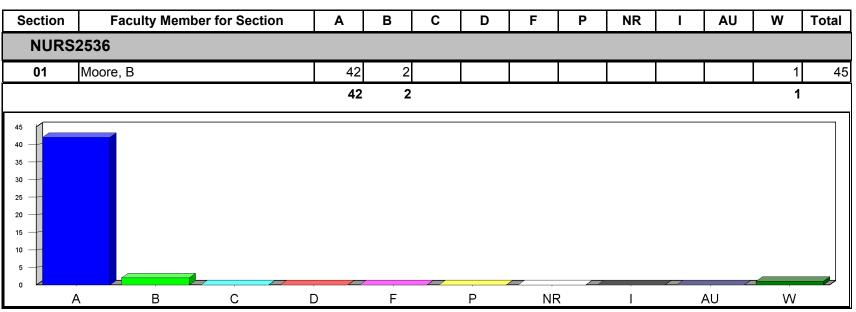
С

D

F

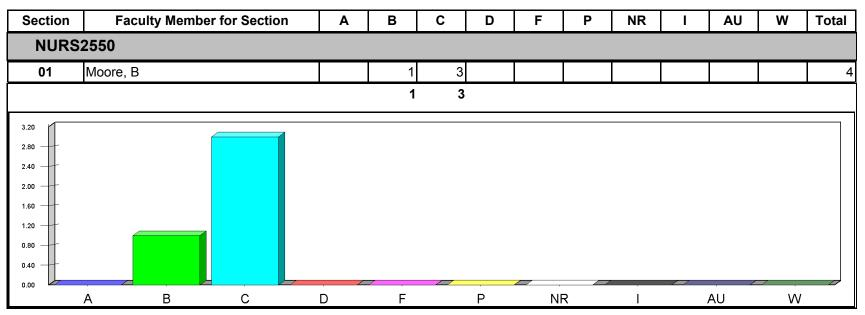


Date: 5/23/2019 Time: 03:22PM



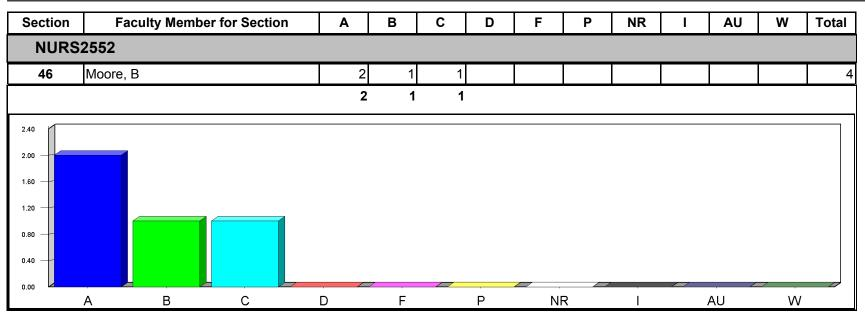


Date: 5/23/2019 Time: 03:22PM





Date: 5/23/2019 Time: 03:22PM



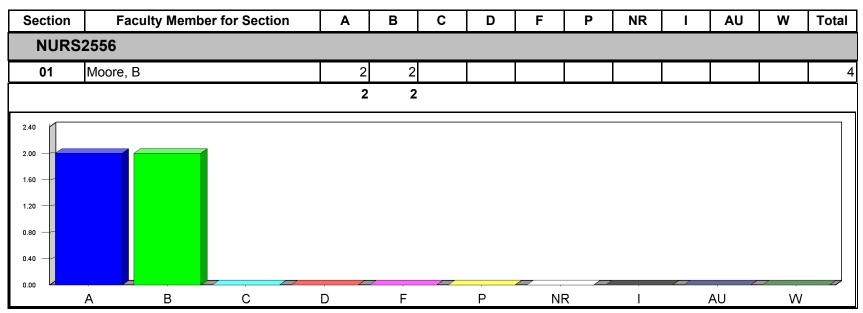


Date: 5/23/2019 Time: 03:22PM

Section	Faculty Member for Section	Α	В	С	D	F	Р	NR	I	AU	W	Total
NURS	2555											
93	Simoneau,M						2					2
94	Savant,S						1					1
95	Deshotel,E						1					1
		_					4					
4.50 4.00 3.50 3.00 2.50 2.00 1.50 1.00 0.50	A B C	D	F		P	NI				AU	W	

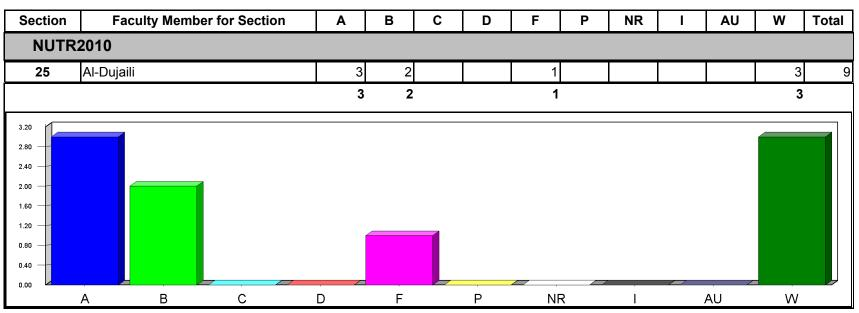


Date: 5/23/2019 Time: 03:22PM



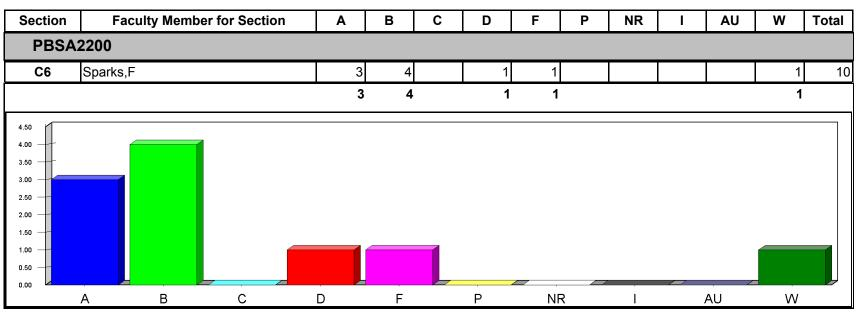


Date: 5/23/2019 Time: 03:22PM



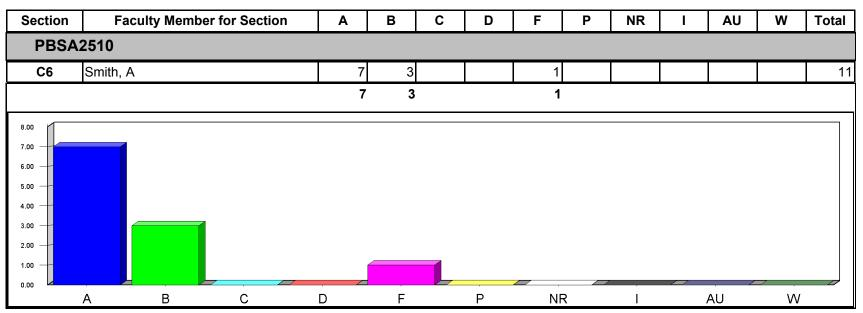


Date: 5/23/2019 Time: 03:22PM





Date: 5/23/2019 Time: 03:22PM



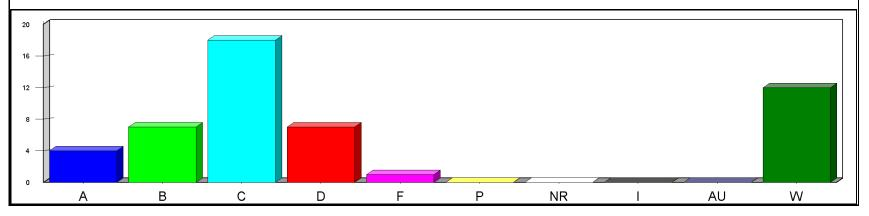


Date: 5/23/2019 Time: 03:22PM



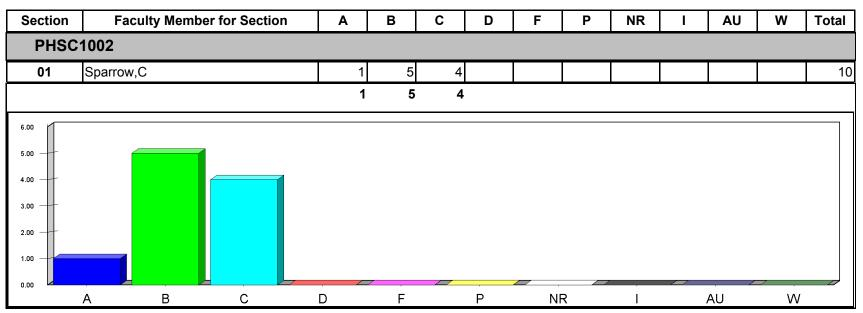
Date: 5/23/2019 Time: 03:22PM

Section	Faculty Member for Section	Α	В	С	D	F	Р	NR	I	AU	W	Total
PHSC	1001											
01	Yoo, C	2	5	10	4						10	31
02	Borill, B	2	2	8	3	1					2	18
		4	7	18	7	1					12	





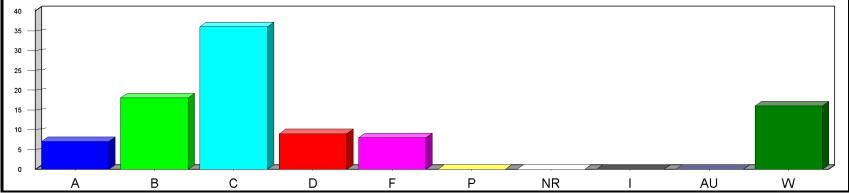
Date: 5/23/2019 Time: 03:22PM





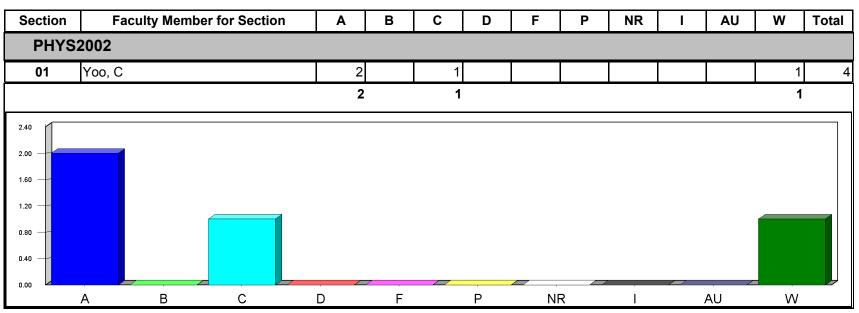
Date: 5/23/2019 Time: 03:22PM

Section	Faculty Member for Section	Α	В	С	D	F	Р	NR	I	AU	W	Total
PHYS	1001											
01	Yoo, C	1	7	27	6	3					8	5
25	Yoo, C	3	8	5	2	4					5	2
26	Yoo, C	3	3	4	1	1					3	1:
		7	18	36	9	8					16	



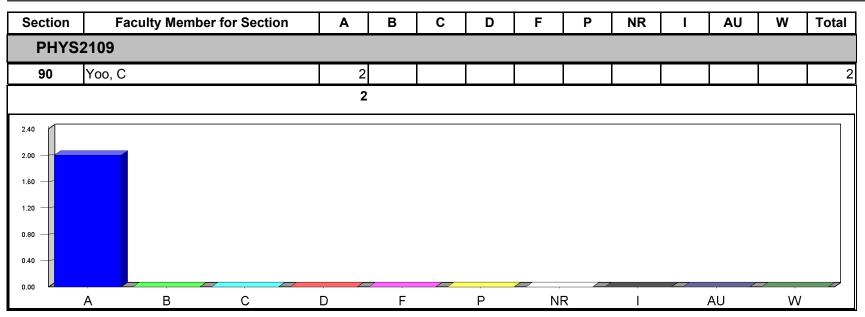


Date: 5/23/2019 Time: 03:22PM



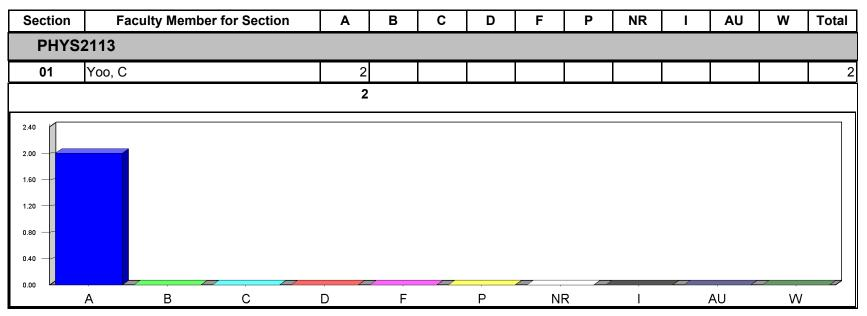


Date: 5/23/2019 Time: 03:22PM





Date: 5/23/2019 Time: 03:22PM





Α

### Louisiana State University at Eunice

Date: 5/23/2019 Time: 03:22PM

ΑU

W

## Grade Distribution by Course Semester: SP Year: 2019

Ρ

NR

1 1	2
3	2
3	,
-	3

F

D

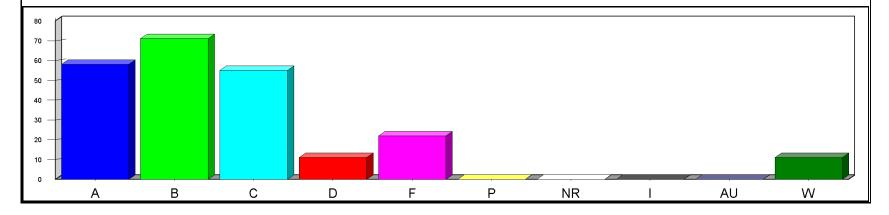
С

В



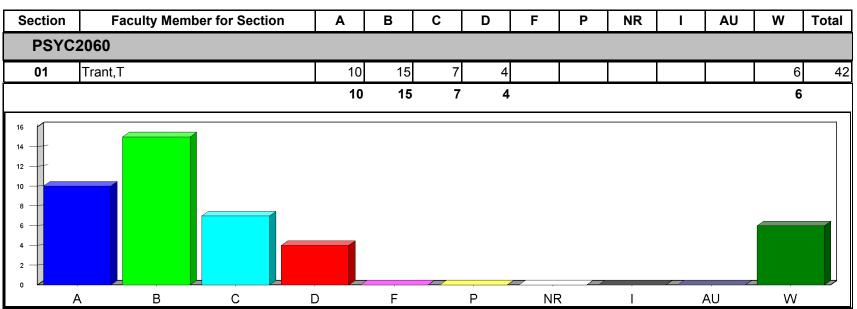
Date: 5/23/2019 Time: 03:22PM

Section	Faculty Member for Section	Α	В	С	D	F	Р	NR	I	AU	W	Total	
PSYC2000													
02	Trant,T	2	4	2		2					4	14	
03	Narby,D	15	18	12	7	9					1	62	
04	Narby,D	17	18	24	1	8					2	70	
C1	Narby,D	19	28	17	3	3					4	74	
D1	Croad, C	5	3									8	
		58	71	55	11	22					11		





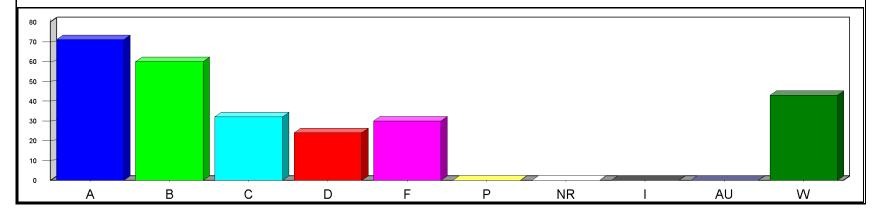
Date: 5/23/2019 Time: 03:22PM





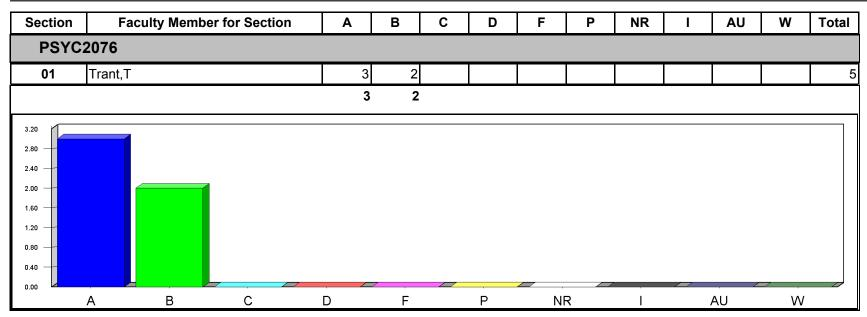
Date: 5/23/2019 Time: 03:22PM

Section	Faculty Member for Section	Α	В	С	D	F	Р	NR	I	AU	W	Total
PSYC2070												
02	Trant,T	10	13	6	5	10					7	51
03	Narby,D	48	17			7					3	75
25	Broussar,A	1	10	12	8	9					21	61
26	Trant,T	8	15	8	5	4					8	48
<b>A</b> 1	Whatley, G	4	5	6	6						4	25
		71	60	32	24	30					43	



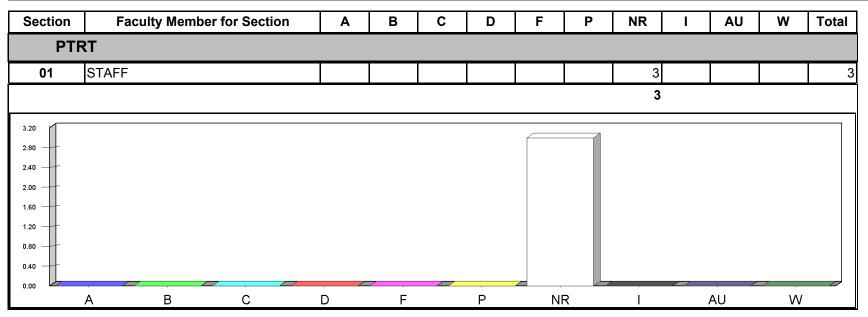


Date: 5/23/2019 Time: 03:22PM





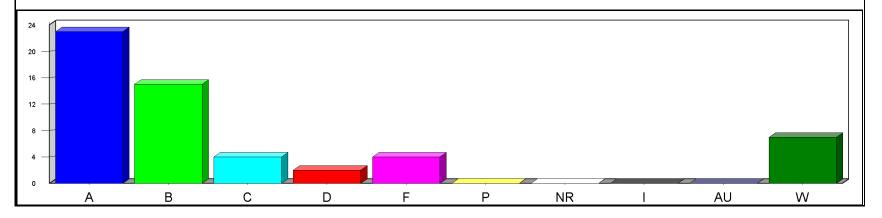
Date: 5/23/2019 Time: 03:22PM





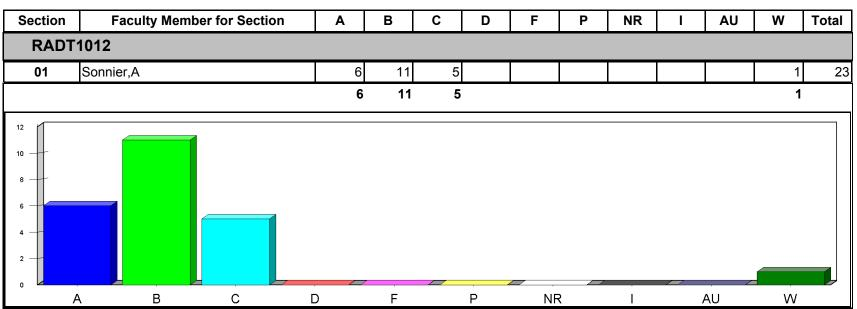
Date: 5/23/2019 Time: 03:22PM

Section	Faculty Member for Section	Α	В	С	D	F	Р	NR	I	AU	W	Total
RADT	1000											
02	McLaughlin	2	5	1		1					3	12
25	McLaughlin	16	4	1	1						1	23
26	Leeson, R	5	6	2	1	3					3	20
		23	15	4	2	4					7	ı



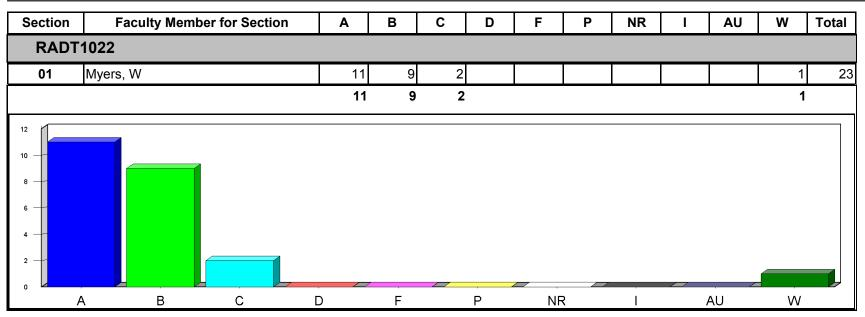


Date: 5/23/2019 Time: 03:22PM





Date: 5/23/2019 Time: 03:22PM



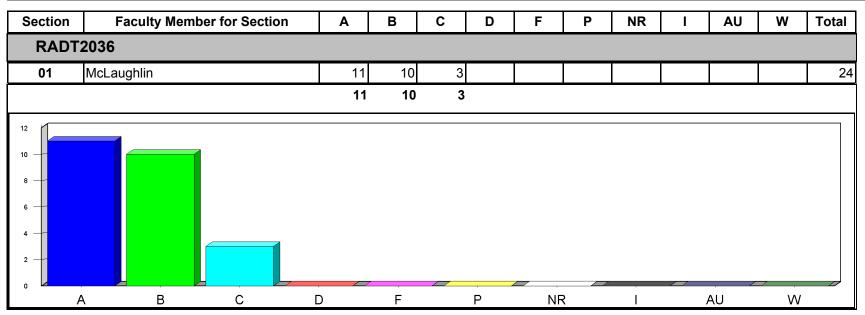


Date: 5/23/2019 Time: 03:22PM

Section	Faculty Member for Section	Α	В	С	D	F	Р	NR	I	AU	W	Total
RADT	1093											
91	Sonnier,A	8										8
92	Scott, J.	3	3									6
93	Myers, W	7	1								1	9
		18	4	i							1	
16 ————————————————————————————————————												
0	A B C	D	F		P	NF	?	i		AU	W	

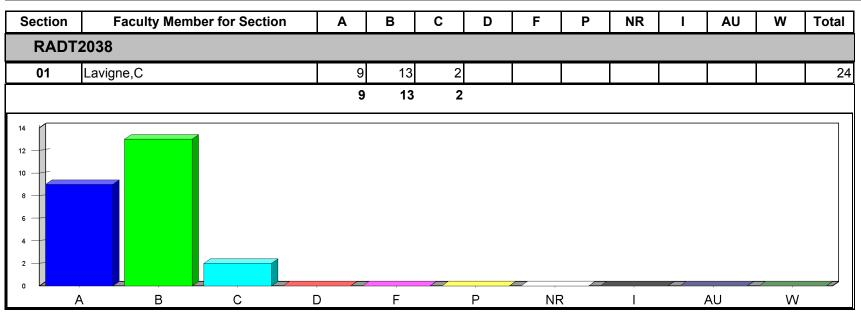


Date: 5/23/2019 Time: 03:22PM





Date: 5/23/2019 Time: 03:22PM



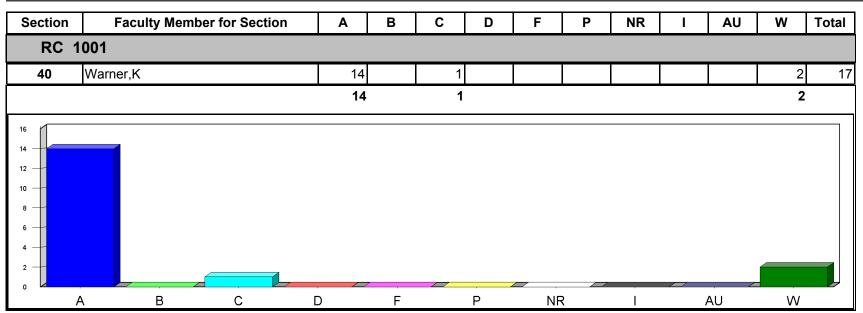


Date: 5/23/2019 Time: 03:22PM

92 Scott, J. 6 1 7	Section	Faculty Member for Section	Α	В	С	D	F	Р	NR	I	AU	W	Total
92 Scott, J. 66 1 7 93 Leeson, R 7 2 8 8 92 94 95 95 95 95 95 95 95 95 95 95 95 95 95	RADT	2093											
93 Leeson, R 7 2 2 9 9 9 9 9 9 9 9 9 9 9 9 9 9 9 9 9	91	Lavigne,C	7	1									8
20 4  24  20  16  12  8  4	92	Scott, J.	6	1									7
24 20 16 12 8 4	93	Leeson, R	7	2									9
20 16 12 8 4			20	4	,								
	20 16 12 12 4						<u>, , , , , , , , , , , , , , , , , , , </u>						

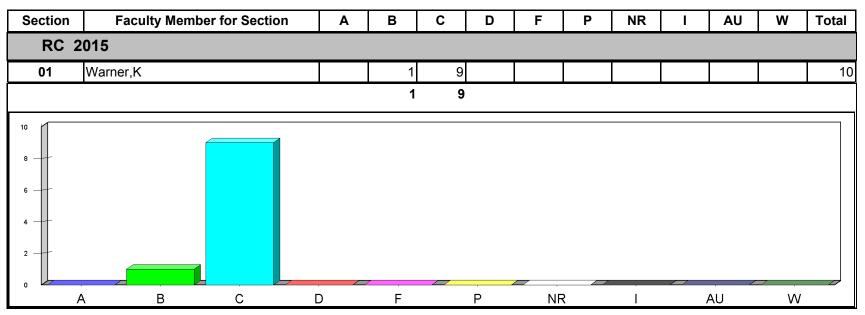


Date: 5/23/2019 Time: 03:22PM





Date: 5/23/2019 Time: 03:22PM



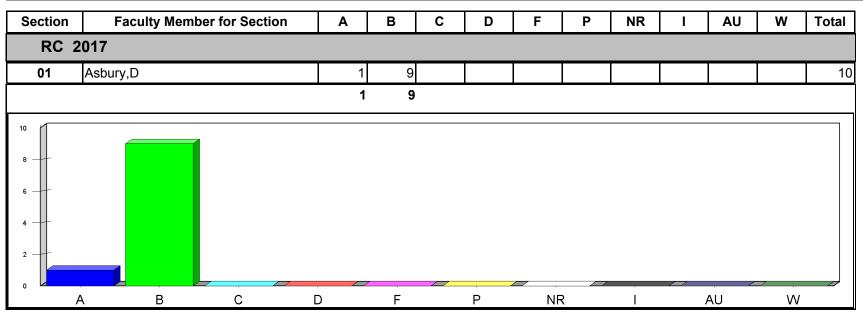


Date: 5/23/2019 Time: 03:22PM

RC 2016       91	Section	Faculty Member for Secti	ion A	В	С	D	F	Р	NR	ı	AU	W	Total
92 Wyble,M 1 4 1 9	RC 2	016											
	91	Asbury,D			5								5
	92	Wyble,M		1	4								5
				1	9								
	6												



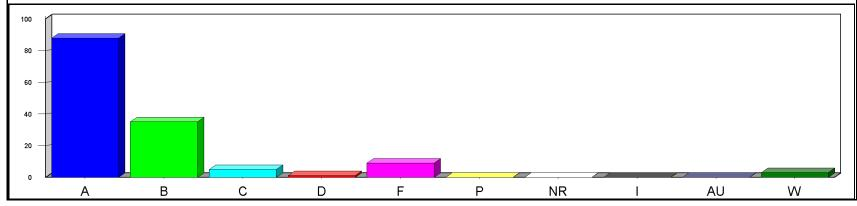
Date: 5/23/2019 Time: 03:22PM





Date: 5/23/2019 Time: 03:22PM

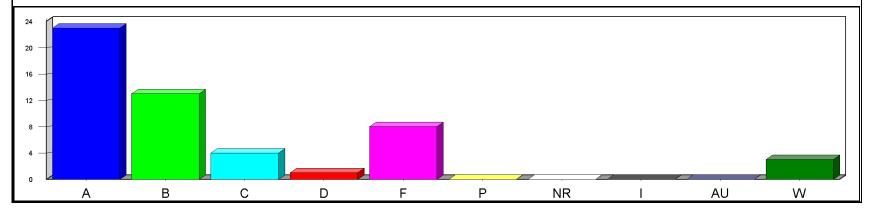
Section	Faculty Member for Section	Α	В	С	D	F	Р	NR	ı	AU	W	Total
SOCL	2001											
01	Robinson,J	21	8	4	1	4					2	40
02	Robinson,J	20	8			3						31
25	Robinson,J	47	19	1		2					1	70
		88	35	5	1	9					3	





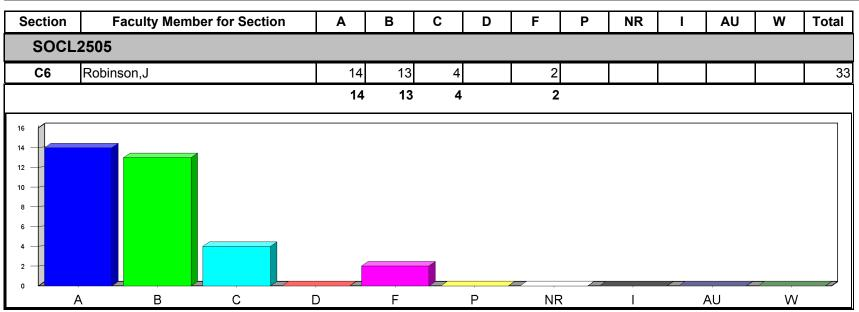
Date: 5/23/2019 Time: 03:22PM

Section	Faculty Member for Section	Α	В	С	D	F	Р	NR	I	AU	W	Total
SOCL	2501											
25	Robinson,J	22	12	3	1	6					2	46
C6	Mahoney,S	1	1	1		2					1	6
		23	13	4	1	8	}				3	3



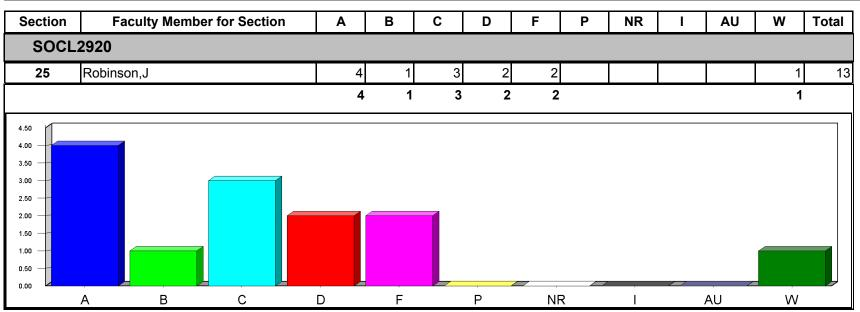


Date: 5/23/2019 Time: 03:22PM



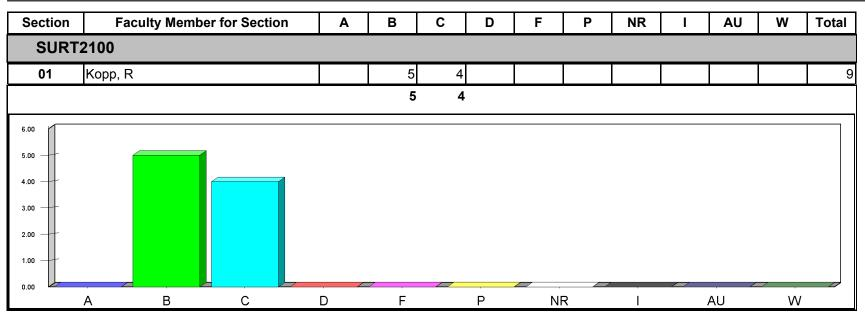


Date: 5/23/2019 Time: 03:22PM



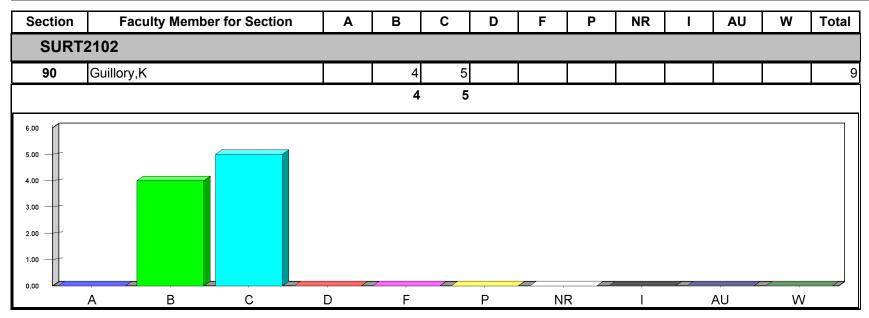


Date: 5/23/2019 Time: 03:22PM



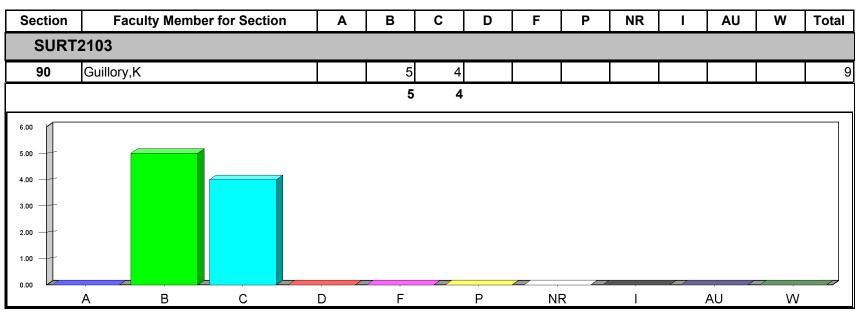


Date: 5/23/2019 Time: 03:22PM



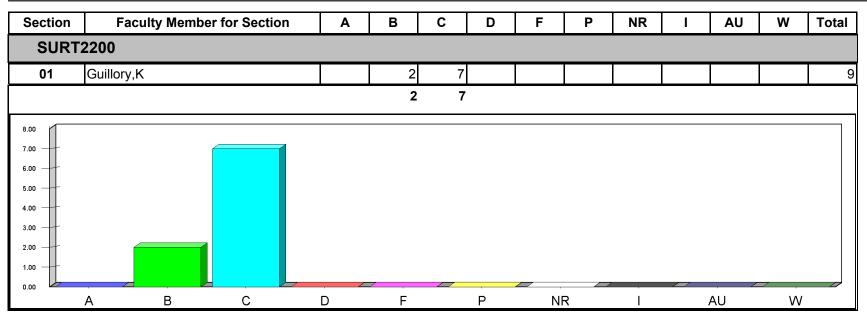


Date: 5/23/2019 Time: 03:22PM



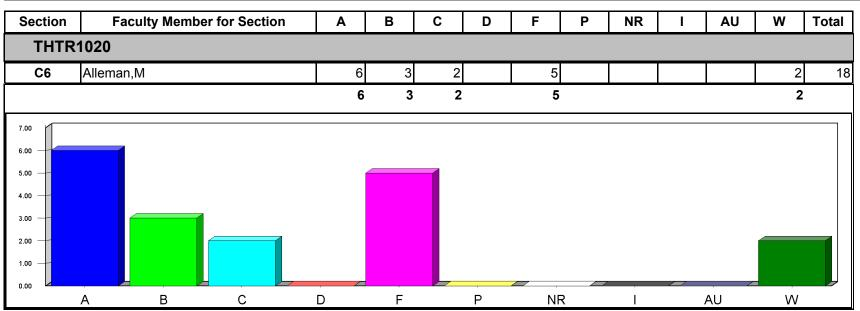


Date: 5/23/2019 Time: 03:22PM





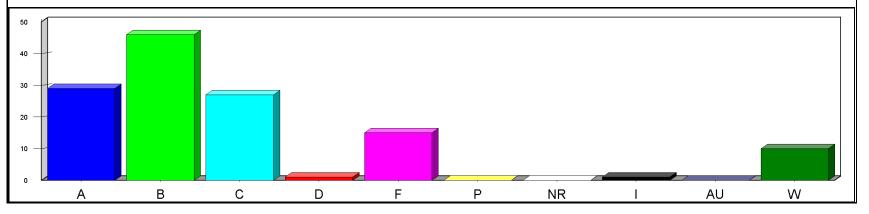
Date: 5/23/2019 Time: 03:22PM





Date: 5/23/2019 Time: 03:22PM

Section	Faculty Member for Section	Α	В	С	D	F	Р	NR	I	AU	W	Total	
UNIV	UNIV0008												
01	Wiltz,G	6	14	6							2	28	
02	Leslie,M	1	3	6	1	5					3	19	
03	Wiltz,G	4	11	7		1					2	25	
04	Leslie,M		4	2		1					1	8	
05	Wiltz,G	1	3			3					1	8	
07	Leslie,M		4	2		1			1		1	9	
50	PapillionD	8	5			2						15	
<b>A</b> 1	Brown, C	9	2	4		2						17	
		29	46	27	1	15			1		10		





Date: 5/23/2019 Time: 03:22PM

Section	Faculty Member for Section	Α	В	С	D	F	Р	NR	ı	AU	W	Total
UNIV	1005											
01	Gordon,T	3	6	3	2	3					3	2
02	Greaud,A	3	6	3	3	3					2	2
03	Gordon,T	1	10	4		3						
04	Greaud,A	2	4			3					3	
05	Greaud,A	1	2	5	1	5					1	
50	PapillionD	1	3	2		3					1	,
<b>A</b> 1	Brown, C	1	3	2	1	5					3	•
	•	12	34	19	7	25					13	
5 0 5				1								

